

date 09/16/2016

page 1 of 4

#### **DESCRIPTION:** AC-DC POWER SUPPLY SERIES: SWI10-N-USB

#### **FEATURES**

- up to 10 W continuous power
- DoE Level VI, CoC Tier 2 efficiency
- ultra-compact case
- universal input voltage range
- no load power consumption < 0.075 W
- integrated USB connector
- over current, over voltage, and short circuit protections
- UL/cUL, PSE safety approvals





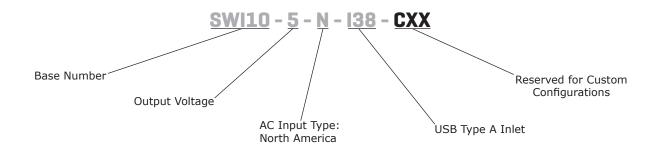




MODEL	output voltage	output current	output power	ripple and noise¹	efficiency level <sup>2</sup>
	(Vdc)	max (A)	max (W)	<b>max</b> (mVp-p)	
SWI10-5-N-I38	5	2	10	300	VI

1. At full load, 25°C, nominal input, 20 MHz bandwidth oscilloscope, output parallel with 0.1  $\mu$ F and 10  $\mu$ F capacitors to ground. 2. CoC Tier 2 compliant Notes:

#### **PART NUMBER KEY**



CUI Inc | SERIES: SWI10-N-USB | DESCRIPTION: AC-DC POWER SUPPLY

date 09/16/2016 | page 2 of 4

# **INPUT**

parameter	conditions/description	min	typ	max	units
voltage		90		264	Vac
frequency		47		63	Hz
current	at nominal input voltage			0.3	А
leakage current	at nominal input voltage & frequency			0.25	mA
no load power consumption	at 115/230 Vac, 60/50 Hz Level VI CoC Tier 2			0.075 0.075	W W

# **OUTPUT**

parameter	conditions/description	min	typ	max	units
parameter	conditions, acscription		- typ	IIIGA	uiiits
load regulation			±5		%
start-up time				3	S
hold-up time	at nominal input voltage, full load	5			ms

#### **PROTECTIONS**

parameter	conditions/description	min	typ	max	units
over voltage protection	with zener clamp			10	Vdc
over current protection	output shut down, auto recovery			4	А
short circuit protection					

# **SAFETY & COMPLIANCE**

parameter	conditions/description	min	typ	max	units
isolation voltage	input to output at 10 mA for 1 minute		3,000 4,242		Vac Vdc
safety approvals	UL/cUL, PSE				
EMI/EMC	FCC Part 15B Class B				
MTBF	as per Telcordia SR-332, Issue 2, at 115/230 Vac, full load, $0\sim40^{\circ}\text{C}$	50,000			hours
RoHS	2011/65/EU				

# **ENVIRONMENTAL**

parameter	conditions/description	min	typ	max	units
operating temperature		0		40	°C
storage temperature		-20		60	°C
operating humidity	non-condensing	20		85	%
storage humidity	non-condensing	5		95	%

date 09/16/2016 | page 3 of 4

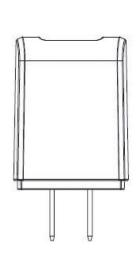
# **MECHANICAL**

parameter	conditions/description	min	typ	max	units
dimensions	51.5 x 38.5 x 23.5				mm
inlet plug	North America, 2-pin				
weight			39		g

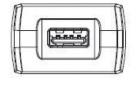
### **MECHANICAL DRAWING**

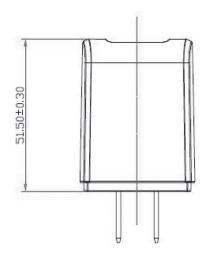
units: mm

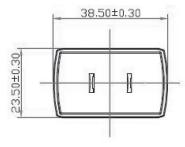
PIN	Output Voltage		
1	+5V		
2	Short		
3	Short		
4	GND		
	+5 1 4 GND		











#### **REVISION HISTORY**

rev.	description	date
1.0	initial release	05/02/2016
1.01	updated datasheet	09/16/2016

The revision history provided is for informational purposes only and is believed to be accurate.



Headquarters 20050 SW 112th Ave. Tualatin, OR 97062 800.275.4899

Fax 503.612.2383 cui.com techsupport@cui.com

This device complies with part 15 of the FCC Rules. Operation is subject to the following two conditions:

- (1) This device may not cause harmful interference, and
- (2) this device must accept any interference received, including interference that may cause undesired operation.

CUI offers a one (1) year limited warranty. Complete warranty information is listed on our website.

CUI reserves the right to make changes to the product at any time without notice. Information provided by CUI is believed to be accurate and reliable. However, no responsibility is assumed by CUI for its use, nor for any infringements of patents or other rights of third parties which may result from its use.

CUI products are not authorized or warranted for use as critical components in equipment that requires an extremely high level of reliability. A critical component is any component of a life support device or system whose failure to perform can be reasonably expected to cause the failure of the life support device or system, or to affect its safety or effectiveness.