
7mmL, Long Life Assurance



- Extended load life of 5000 hours at +105°C, with 7mm height.
- Compliant to the RoHS directive (2011/65/EU).

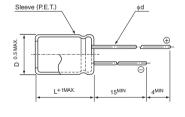




## ■ Specifications

Item	Performance Characteristics									
Category Temperature Range	-40 to +105°C									
Rated Voltage Range	6.3 to 50V									
Rated Capacitance Range	1 to 220µF									
Capacitance Tolerance	±20% at 120Hz, 20°C									
Leakage Current	After 2 minutes' application of rated voltage at 20°C, leakage current is not more than 0.01CV or 3(μA), whichever is greater.									
	Measurement frequency: 120Hz, Temperature: 20°C									
Tangent of loss angle (tan δ)	Rated voltage (V)	6.3	1	0	16	25		35	50	
	tan δ (MAX.)	0.24	0.24 0.2		0.18	0.15		0.13	0.12	
	Measurement frequency: 120Hz									
	Rated voltage (V)		6.3	10	16	25	35	50		
Stability at Low Temperature	Impedance ratio	Z-25°C / Z+20°C		4	3	2	2	2	2	
	ZT / Z20 (MAX.)	Z-40°C / Z+20°C		8	6	4	3	3	3	
Endurance	The specifications lis the capacitors are re voltage is applied for	tan	tan δ 300% or less tha			than the initi	capacitance value al specified value nitial specified value			
Shelf Life	After storing the capacitors under no load at 105°C for 1000 hours and then performing voltage treatment based on JIS C 5101-4 clause 4.1 at 20°C, they shall meet the specified values for the endurance characteristics listed above.									
Marking	Printed with silver color letter on dark brown sleeve.									

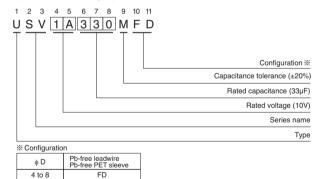
### ■ Radial Lead Type





				(mm)
φD	4	5	6.3	8
Р	1.5	2.0	2.5	3.5
φd	0.45	0.45	0.45	0.5

# Type numbering system (Example: 10V 33µF)



### **■** Dimensions

	V	6.3		10		16		25		35		50	
Cap.(µF)	Code	0J		1A		1C		1E		1V		1H	
1	010		1						! !			4 × 7	10
2.2	2R2		i						i			4×7	19
3.3	3R3		!				!		!			4×7	24
4.7	4R7								! !	4 × 7	24	5 × 7	29
10	100		i I			4 × 7	29	5 × 7	33	5×7	36	6.3 × 7	44
22	220	4×7	34	5 × 7	38	5 × 7	44	6.3 × 7	51	6.3 × 7	57	8 × 7	65
33	330	5 × 7	42	5 × 7	47	6.3 × 7	57	6.3 × 7	63	8 × 7	72		
47	470	5 × 7	50	6.3 × 7	59	6.3 × 7	68	8 × 7	¦ 78				
100	101	6.3 × 7	77	8 × 7	96	8 × 7	107		!			Case size	Rated
220	221	8 × 7	130				i		i			φD×L (mm)	ripple

4 to 8

Rated ripple current (mArms) at 105°C 120Hz

### • Frequency coefficient of rated ripple current

. ,					
Frequency	50 Hz	120 Hz	300 Hz	1 kHz	10 kHz or more
Coefficient	0.70	1.00	1 17	1.36	1.50

Please refer to page 20, 21, 22 about the formed or taped product spec. Please refer to page 4 for the minimum order quantity.