


REVISION FG

PARTS TO BE PACKAGED IN TUBES AS SHOWN



REVISION FG

| TABLE 1 | | | | | | | | | |
|------------|----------------|----------------|----------------|--------------|--------------|-------------|--------------|-------------|--------------|
| LEAD STYLE | BODY | "A" | TERMINAL 1 | TERMINAL 2 | "C" | "D" | "E" | "J" | "K" |
| -01 | TFM-XX-D-01-XX | .2200 [5.588] | T-1R16-01-XX-2 | N/A | .428 [10.87] | .131 [3.33] | .303 [7.70] | .078 [1.98] | N/A |
| -11 | TFM-XX-D-02-XX | .2900 [7.366] | T-1R20-03-XX | N/A | .645 [16.38] | .139 [3.53] | .375 [9.53] | .080 [2.03] | N/A |
| -21 | TFM-XX-D-03-XX | .3600 [9.144] | T-1R20-04-XX | N/A | .645 [16.38] | .139 [3.53] | N/A | .080 [2.03] | N/A |
| -31 | TFM-XX-D-04-XX | .4350 [11.049] | T-1R20-02-XX | N/A | .645 [16.38] | .139 [3.53] | .520 [13.21] | .080 [2.03] | N/A |
| -02 | TFM-XX-D-01-XX | .2200 [5.588] | T-1R16-01-XX-2 | N/A | .428 [10.87] | .131 [3.33] | .231 [5.87] | N/A | .226 [5.74] |
| -12 | TFM-XX-D-02-XX | .2900 [7.366] | T-1R20-03-XX | N/A | .645 [16.38] | .139 [3.53] | .301 [7.65] | N/A | .296 [7.52] |
| -22 | TFM-XX-D-03-XX | .3600 [9.144] | T-1R20-04-XX | N/A | .645 [16.38] | .139 [3.53] | .371 [9.42] | N/A | .366 [9.30] |
| -32 | TFM-XX-D-04-XX | .4350 [11.049] | T-1R20-02-XX | N/A | .645 [16.38] | .139 [3.53] | .446 [11.33] | N/A | .441 [11.20] |
| -01-RA | TFM-XX-D-01-XX | .2200 [5.588] | T-1R16-02-XX | T-1R16-03-XX | N/A | .142 [3.59] | N/A | N/A | N/A |
| -01-RE1 | TFM-XX-D-01-RE | .2400 [6.096] | T-1R16-06-XX | T-1R16-07-XX | N/A | .139 [3.52] | N/A | N/A | N/A |
| -01-RE2 | TFM-XX-D-01-RE | .2400 [6.096] | T-1R16-08-XX | T-1R16-09-XX | N/A | .139 [3.52] | N/A | N/A | N/A |
| -03 | TFM-XX-D-01-XX | .2200 [5.588] | T-1R16-10-XX | N/A | .645 [16.38] | .139 [3.53] | .336 [8.53] | .111 [2.82] | N/A |
| -13 | TFM-XX-D-02-XX | .2900 [7.366] | T-1R20-05-XX | N/A | .645 [16.38] | .139 [3.53] | .406 [10.31] | .111 [2.82] | N/A |
| -23 | TFM-XX-D-03-XX | .3600 [9.144] | T-1R20-06-XX | N/A | .645 [16.38] | .139 [3.53] | .476 [12.09] | .111 [2.82] | N/A |

 \boldsymbol{H}

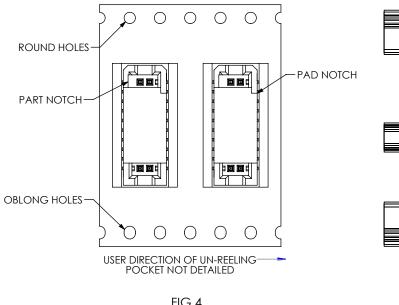


FIG 4 -TR: TAPE AND REEL LOADING DIRECTION ARROW

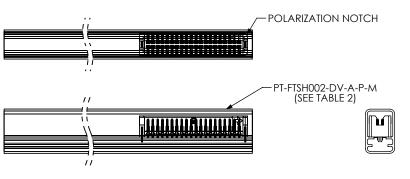


FIG 17 PT-FTSH002-DV-A-P-M

F:\DWG\MISC\MKTG\TFM-1XX-XX-XXX-D-XXX-MKT.SLDDRW

