

SERIES: SWI5-N | DESCRIPTION: AC-DC POWER SUPPLY

FEATURES

- up to 5 W continuous power
- DoE Level VI efficiency
- universal input voltage range
- ultra-compact case
- no load power consumption < 0.075 W
- over voltage, over current, and short circuit protections
- UL/cUL, PSE, FCC safety approvals
- Class II construction



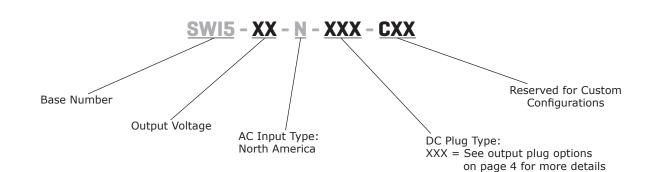


MODEL	output voltage	• •		ripple and noise ¹	efficiency level
	(Vdc)	(A)	max (W)	max (mVp-p)	
SWI5-5-N	5	0.05~1	5	300	VI
SWI5-12-N	12	0.05~0.5	6	300	VI

Notes: 1. At full load, 25°C, at 115/230 Vac input, 20 MHz bandwidth oscilloscope, output terminated with 0.1 µF and 10 µF capacitors.

PART NUMBER KEY

.....



CUI Inc | SERIES: SWI5-N | DESCRIPTION: AC-DC POWER SUPPLY

INPUT

parameter	conditions/description	min	typ	max	units
voltage		90		264	Vac
frequency		47		63	Hz
current	at nominal input voltage			0.2	А
leakage current	at nominal input voltage & frequency			0.25	mA
no load power consumption	at 115/230 Vac, 60/50 Hz			0.075	W
OUTPUT					
parameter	conditions/description	min	typ	max	units
line regulation			±5		%
load regulation			±5		%
start-up time				3	S
hold-up time	at nominal input voltage & full load	5			ms
PROTECTIONS					
parameter	conditions/description	min	typ	max	units
over voltage protection	5 Vdc output model 12 Vdc output model			6.5 15.6	Vdc Vdc
over current protection	output shut down, auto recovery 5 Vdc output model	1.1		1.8	А
	12 Vdc output model	0.55		0.9	Α
short circuit protection					
SAFETY & COMPLIAN	CE				
parameter	conditions/description	min	typ	max	units
isolation voltage	input to output at 10 mA for 1 minute		3,000 4,242		Vac Vdc
safety approvals	UL/cUL, PSE				

EMI/EMC	FCC Part 15B Class B		
MTBF	as per Telcordia SR-332 (Issue 2), at 115/230 Vac, full load, 0°C~40°C	50,000	hours
RoHS	2011/65/EU		

ENVIRONMENTAL

.....

parameter	conditions/description	min	typ	max	units
operating temperature		0		40	°C
storage temperature		-20		60	°C
operating humidity	non-condensing	20		85	%
storage humidity	non-condensing	5		95	%

.....

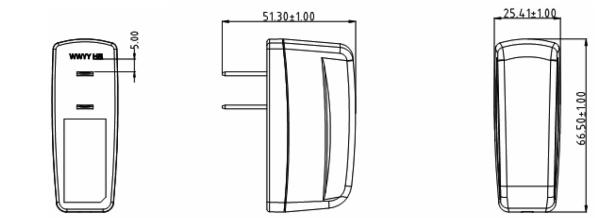
.....

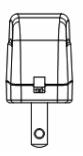
MECHANICAL

parameter	conditions/description	min	typ	max	units
dimensions	66.5 x 25.4 x 51.3				mm
inlet plug	North America, 2-pin				
weight			58		g

MECHANICAL DRAWING

units: mm





.....

DC CORD

.....

units: mm

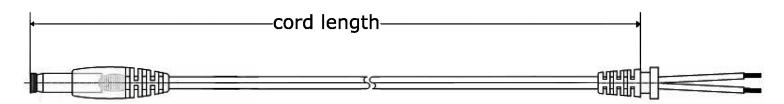


Table 1

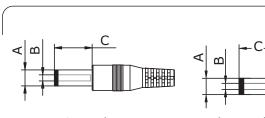
MODEL NO.	CABLE	CORD LENGTH
SWI5-5-N	UL2468, 24 AWG	1,500 mm ±50
SWI5-12-N	UL2468, 24 AWG	1,500 mm ±50

DC PLUG TYPE PART NUMBER KEY

			<u>}</u>	X X				
P = Cent	 er Positive ● + er Negative ● - ●		X = Choose	Ig Code: e a code fro ons below	m the		Plug A "blank" = R = Righ	Straight
Plug P	olarity	Code		Dim	ensions (r	nm)	Plug A	Angle
Center Pos.	Center Neg.	Option	Туре	A	В	С	Straight	Right
٠	•	5	Standard	5.5	2.1	9.5	•	٠
٠	•	6	Standard	5.5	2.5	9.5	•	٠
٠	•	7	Standard	3.5	1.35	9.5	•	٠
٠	•	8	Standard	3.8	1.35	9.5	•	٠
٠	•	9	Standard	3.8	1.05	9.5	•	٠
٠	•	10	Locking	5.5	2.1	9.5	•	N/A
•	•	11	Locking	5.5	2.5	9.5	•	N/A
٠	٠	12	EIAJ-1	2.35	0.7	9.5	•	٠
٠	•	13	EIAJ-2	4.0	1.7	9.5	•	٠
٠	٠	14	EIAJ-3	4.75	1.7	9.5	•	٠
N/A	N/A	ST		Stripped	& Tinned		N/A	N/A
N/A	N/A	MUB	USB	Mic	ro USB Typ	e B	•	N/A

1. Contact CUI for additional plug options Note:



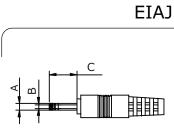


Straight

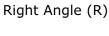
C

⊲∣ ш

Right Angle (R)



Straight

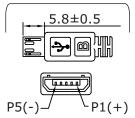


m

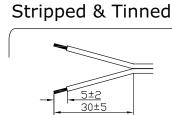
æ

 $\overline{\mathbf{D}}$

USB







..... cui.com

CUI Inc | SERIES: SWI5-N | DESCRIPTION: AC-DC POWER SUPPLY

REVISION HISTORY

rev.	description	date
1.0	initial release	11/23/2016

The revision history provided is for informational purposes only and is believed to be accurate.



Headquarters 20050 SW 112th Ave. Tualatin, OR 97062 800.275.4899

Fax 503.612.2383 cui.com techsupport@cui.com

This device complies with part 15 of the FCC Rules. Operation is subject to the following two conditions: (1) This device may not cause harmful interference, and (2) this device must accept any interference received, including interference that may cause undesired operation.

 \mbox{CUI} offers a one (1) year limited warranty. Complete warranty information is listed on our website.

CUI reserves the right to make changes to the product at any time without notice. Information provided by CUI is believed to be accurate and reliable. However, no responsibility is assumed by CUI for its use, nor for any infringements of patents or other rights of third parties which may result from its use.

CUI products are not authorized or warranted for use as critical components in equipment that requires an extremely high level of reliability. A critical component is any component of a life support device or system whose failure to perform can be reasonably expected to cause the failure of the life support device or system, or to affect its safety or effectiveness.