

# SERIES: SWI12-N | DESCRIPTION: AC-DC POWER SUPPLY

#### FEATURES

- DoE Level VI efficiency
- up to 12 W power
- universal input (90~264 Vac)
- single regulated output from 5~24 Vdc
- over voltage, over current, and short circuit protections
- UL/cUL, PSE safety approvals
- custom designs available

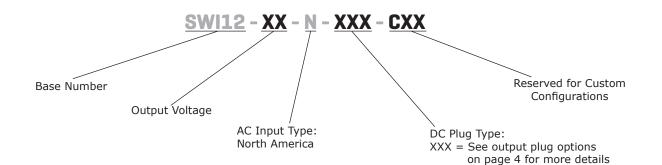


	FCL	PS	PS
--	-----	----	----

MODEL	output voltage	output current	output power	ripple and noise <sup>1</sup>	efficiency level
	(Vdc)	max (A)	<b>max</b> (W)	<b>max</b> (mVp-p)	
SWI12-5-N	5	2.5	12.5	100	VI
SWI12-5.9-N	5.9	2.0	11.8	100	VI
SWI12-9-N	9	1.2	10.8	100	VI
SWI12-12-N	12	1.0	12	120	VI
SWI12-24-N	24	0.5	12	240	VI

Notes: 1. At full load, nominal input, 20 MHz bandwidth oscilloscope, each output terminated with 0.1 µF multilayer ceramic and 47 µF low ESR electrolytic capacitors.

### PART NUMBER KEY



CUI Inc | SERIES: SWI12-N | DESCRIPTION: AC-DC POWER SUPPLY

#### INPUT

parameter	conditions/description	min	typ	max	units
voltage		90		264	Vac
frequency		47		63	Hz
current				0.31	А
inrush current	at 240 Vac, full load, 25°C, cold start			60	А
leakage current				0.25	mA
no load power consumption	at 115/230 Vac			0.1	W

## OUTPUT

parameter	conditions/description	min	typ	max	units
regulation			±5		%

#### PROTECTIONS

parameter	conditions/description	min	typ	max	units
over voltage protection	output shut down			180	%
	output shut down, auto recovery				
	5 Vdc model			5.0	А
	5.9 Vdc model			4.5	А
over current protection	9 Vdc model			3.0	А
	12 Vdc model			3.0	А
	24 Vdc model			1.5	А
short circuit protection	output shut down, auto recovery				

#### **SAFETY & COMPLIANCE**

parameter	conditions/description	min	typ	max	units
isolation voltage	input to output at 10 mA for 1 minute		3,000		Vac
isolation resistance	input to output at 500 Vdc	10			MΩ
safety approvals	UL/cUL, LPS, PSE				
EMI/EMC	FCC Part 15B Class B				
MTBF	as per Telcordia SR-332, at 25°C	300,000			hours
RoHS	2011/65/EU				

### **ENVIRONMENTAL**

.....

parameter	conditions/description	min	typ	max	units
operating temperature		0		40	°C
storage temperature		-20		80	°C
operating humidity	non-condensing	20		80	%
storage humidity	non-condensing	10		90	%

.....

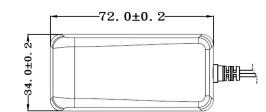
CUI Inc | SERIES: SWI12-N | DESCRIPTION: AC-DC POWER SUPPLY

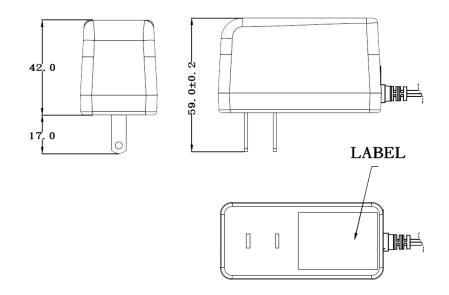
### **MECHANICAL**

parameter	conditions/description	min	typ	max	units
dimensions	72 x 34 x 59				mm
inlet plug	North America, 2-pin				
	5 Vdc model		132		g
weight	5.9, 9 Vdc models		120		g
weight	12 Vdc model		112		g
	24 Vdc model		104		g

### **MECHANICAL DRAWING**

units: mm tolerance: ±0.5 mm

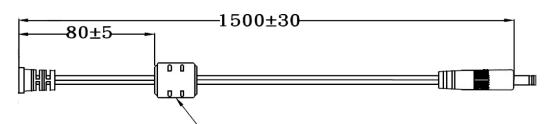




### DC CORD

.....

units: mm



#### DC cord circled one time to core

Table 1

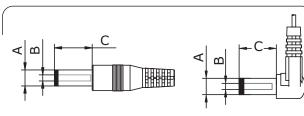
MODEL NO.	CABLE	CORD LENGTH
SWI12-5-N	UL2468, 18 AWG	1,500 mm ±30
SWI12-5.9-N	UL2468, 20 AWG	1,500 mm ±30
SWI12-9-N	UL2468, 20 AWG	1,500 mm ±30
SWI12-12-N	UL2468, 22 AWG	1,500 mm ±30
SWI12-24-N	UL2468, 22 AWG	1,500 mm ±30
	, ,	, ,

# **DC PLUG TYPE PART NUMBER KEY**

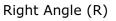
	[		<u>}</u>	<b>X X</b>				
P = Cent	Polarity: ter Positive • + er Negative • - • - • - • - • - • - • - • -		X = Choose	Ig Code: e a code fro ons below	m the		Plug A "blank″ = R = Righ	Straight
Plug P	olarity	Code		Dim	ensions (r	nm)	Plug A	Angle
Center Pos.	Center Neg.	Option	Туре	А	В	С	Straight	Right
٠	•	5	Standard	5.5	2.1	9.5	•	٠
٠	•	6	Standard	5.5	2.5	9.5	•	٠
٠	•	7	Standard	3.5	1.35	9.5	•	٠
٠	•	8	Standard	3.8	1.35	9.5	•	٠
٠	•	9	Standard	3.8	1.05	9.5	•	٠
٠	•	10	Locking	5.5	2.1	9.5	•	N/A
٠	•	11	Locking	5.5	2.5	9.5	•	N/A
٠	•	12	EIAJ-1	2.35	0.7	9.5	•	٠
٠	•	13	EIAJ-2	4.0	1.7	9.5	•	٠
٠	•	14	EIAJ-3	4.75	1.7	9.5	•	٠
N/A	N/A	ST		Stripped	& Tinned		N/A	N/A

1. Contact CUI for additional plug options Note:

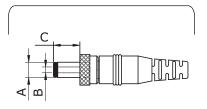




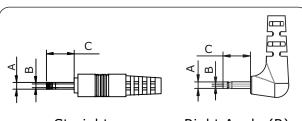
Straight



# Locking



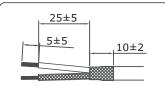
EIAJ



Straight

Right Angle (R)

# Stripped & Tinned



#### **REVISION HISTORY**

rev.	description	date
1.0	initial release	04/30/2015
1.01	updated datasheet	06/12/2015
1.02	updated weight detail	06/08/2017

The revision history provided is for informational purposes only and is believed to be accurate.



Headquarters 20050 SW 112th Ave. Tualatin, OR 97062 800.275.4899

Fax 503.612.2383 cui.com techsupport@cui.com

This device complies with part 15 of the FCC Rules. Operation is subject to the following two conditions: (1) This device may not cause harmful interference, and (2) this device must accept any interference received, including interference that may cause undesired operation.

CUI offers a one (1) year limited warranty. Complete warranty information is listed on our website.

CUI reserves the right to make changes to the product at any time without notice. Information provided by CUI is believed to be accurate and reliable. However, no responsibility is assumed by CUI for its use, nor for any infringements of patents or other rights of third parties which may result from its use.

CUI products are not authorized or warranted for use as critical components in equipment that requires an extremely high level of reliability. A critical component is any component of a life support device or system whose failure to perform can be reasonably expected to cause the failure of the life support device or system, or to affect its safety or effectiveness.