

date 06/22/2017

page 1 of 4

SERIES: SJ2-3595X-SMT | DESCRIPTION: AUDIO JACK

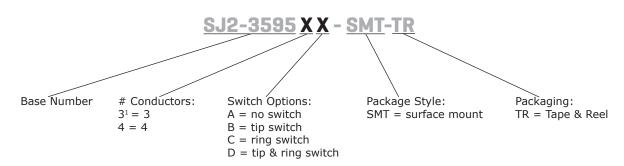
FEATURES

- multiple switch configurations
- right angle
- reflow solder compatible
- surface mount





PART NUMBER KEY



Note: 1. 3 conductor option only available with no switch

SPECIFICATIONS

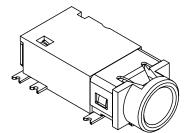
parameter	conditions/description	min	typ	max	units
rated input voltage			12		Vdc
rated input current				1	А
contact resistance ²	between terminal and mating plug between terminal in a closed circuit			50 30	mΩ
insulation resistance	at 500 Vdc	100			МΩ
voltage withstand	for 1 minute			500	Vac
insertion/withdrawal force		0.3		3	kg
operating temperature		-25		85	°C
life	at a rate of 24 cycles/minute		5,000		cycles
flammability rating	UL94V-0				
RoHS	2011/65/EU				

Note:

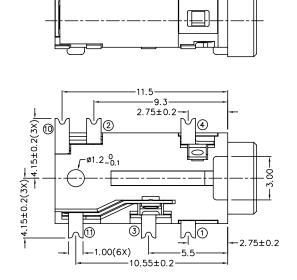
- 2. When measured at a current of less than 100 mA/1 kHz
- 3. All specifications measured at 10~35°C, humidity at 45~85%, under standard atmospheric pressure, unless otherwise noted.

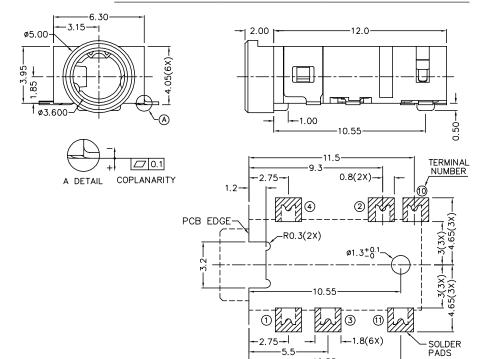
MECHANICAL DRAWING

units: mm tolerance: $X.X \pm 0.2 mm$ $X.XX \pm 0.10 mm$ $X.XXX \pm 0.050 \text{ mm}$ PCB: ±0.05 mm

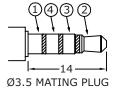


	MATERIAL	PLATING
terminal 1	copper alloy	gold flash
terminal 2	copper alloy	gold flash
terminal 3	copper alloy	gold flash
terminal 4	copper alloy	gold flash
terminal 10	copper alloy	gold flash
terminal 11	copper alloy	gold flash
plastic	PA10T	





Recommended PCB Layout Top View



Model No.	SJ2-35953A-SMT	SJ2-35954A-SMT	SJ2-35954B-SMT	SJ2-35954C-SMT	SJ2-35954D-SMT	
Schematic	01 03	01 04 03 03	01 04 03 010 02	01 04 03 011 02	01 04 03 011 010 02	
PIN						
1	sleeve	sleeve	sleeve	sleeve	sleeve	
2	tip	tip	tip	tip	tip	
3	ring 1	ring 1	ring 1	ring 1	ring 1	
4	NP	ring 2	ring 2	ring 2	ring 2	
10	NP	NP	tip switch	NP	tip switch	
11	NP	NP	NP	ring 1 switch	ring 1 switch	

INPUT MATERIAL

DIRECTION

COVER TAPE

CARRIER TAPE

REEL

SOLDERABILITY

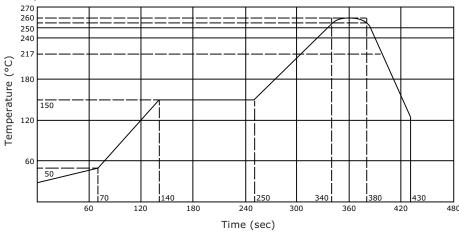
parameter	conditions/description	min	typ	max	units
reel storage	at relative humidity <80%			40	°C
reflow soldering ¹	see reflow profile	255	260	265	°C
	parts in rook bake at 40°C +5°C for 72 hours				

drying conditions²

parts removed from reel: bake at 40°C ±5°C for 10 hours

Note:

- 1. Must reflow solder within 72 hours from opening vacuum packaging at a temperature <30°C & relative humidity <60%. When exceeding floor life by >72 hours.

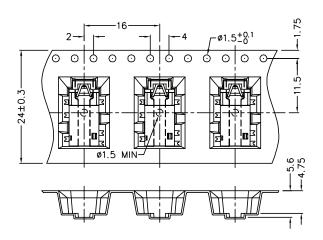


PACKAGING

units: mm

Reel Size: Ø381 mm

Reel QTY: 1,050 pcs per reel



ø381±5 - CARRIER TAPE A: Empty 160 mm min. 05 B: Empty 100 mm min. C: Cover 400 mm min. -LABEL PLASTIC REEL

LABEL

GATHER MATERIAL

DIRECTION

REVISION HISTORY

rev.	description	date	
1.0	initial release	12/16/2016	
1.01	added storage and drying conditions	06/22/2017	

The revision history provided is for informational purposes only and is believed to be accurate.



Headquarters 20050 SW 112th Ave. Tualatin, OR 97062 800.275.4899

Fax 503.612.2383 cui.com techsupport@cui.com

CUI offers a one (1) year limited warranty. Complete warranty information is listed on our website.

CUI reserves the right to make changes to the product at any time without notice. Information provided by CUI is believed to be accurate and reliable. However, no responsibility is assumed by CUI for its use, nor for any infringements of patents or other rights of third parties which may result from its use.