

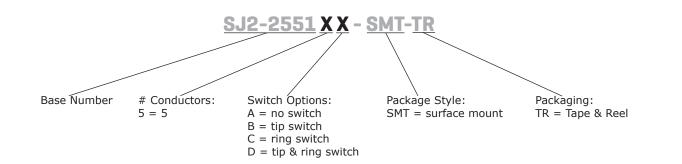
SERIES: SJ2-2551X-SMT **DESCRIPTION:** AUDIO JACK

FEATURES

- multiple switch configurations
- low profile design
- reflow solder compatible
- surface mount
- suitable for medical applications



PART NUMBER KEY



SPECIFICATIONS

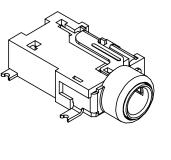
.....

parameter	conditions/description	min	typ	max	units
rated input voltage			12		Vdc
rated input current				1	А
contact resistance ¹	between terminal and mating plug between terminal in a closed circuit			50 30	mΩ mΩ
insulation resistance	at 500 Vdc	100			MΩ
voltage withstand	for 1 minute			500	Vac
insertion/withdrawal force		0.3		3	kg
operating temperature		-25		85	°C
life	at a rate of 24 cycles/minute	5,000		cycles	
flammability rating	UL94V-0				
RoHS	2011/65/EU				

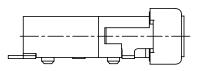
2. All specifications measured at 10~35°C, humidity at 45~85%, under standard atmospheric pressure, unless otherwise noted.

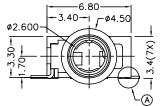
MECHANICAL DRAWING

units: mm tolerance: X.X ±0.2 mm X.XX ±0.10 mm X.XXX ±0.050 mm PCB: ±0.05 mm



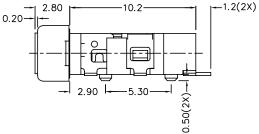
		MATERIAL	PLATING
	terminal 1	brass	gold flash
	terminal 2	copper alloy	silver
	terminal 3	copper alloy	silver
	terminal 4	copper alloy	silver
	terminal 5	copper alloy	silver
	terminal 10	brass	silver
	terminal 11	brass	silver
	plastic	PA10T	
0			10.2

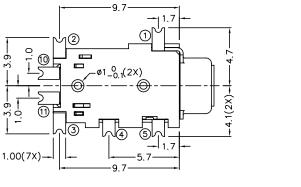


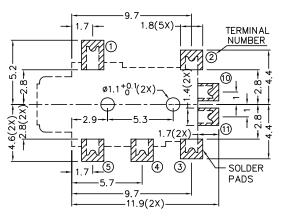




A DETAIL COPLANARITY

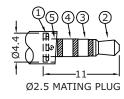






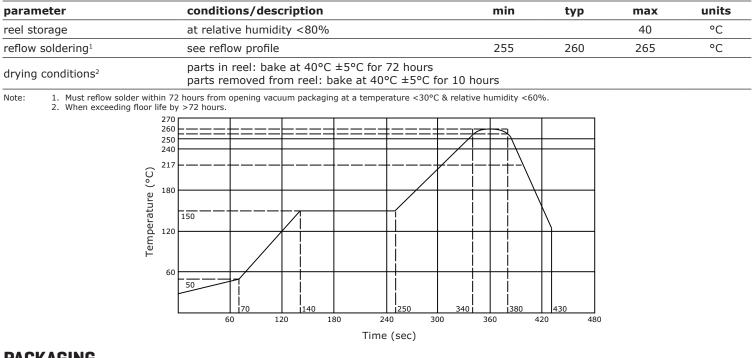
Recommended PCB Layout Top View

Model No.	SJ2-25515A-SMT	SJ2-25515B-SMT	SJ2-25515C-SMT	SJ2-25515D-SMT
Schematic	0 1 0 5 0 4 0 3 0 2	0 1 0 5 0 4 0 3 0 10 0 2	0 1 0 5 0 4 0 3 0 11 0 11 0 2	$ \begin{array}{c} \circ 1 \\ \circ 5 \\ \circ 4 \\ \circ 3 \\ \circ 11 \\ \circ 10 \\ \circ 2 \\ \end{array} $
PIN				
1	outer ring	outer ring	outer ring	outer ring
2	tip	tip	tip	tip
3	ring 1	ring 1	ring 1	ring 1
4	ring 2	ring 2	ring 2	ring 2
5	sleeve	sleeve	sleeve	sleeve
10	NP	tip switch	NP	tip switch
11	NP	NP	ring 1 switch ring 1 swi	



.....

SOLDERABILITY

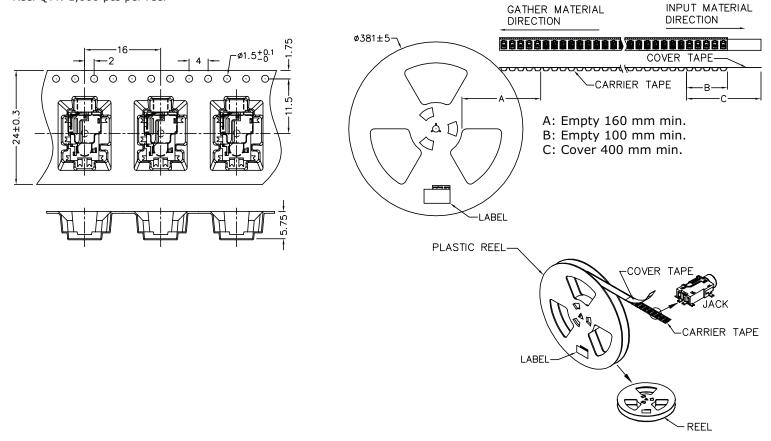


PACKAGING

units: mm

Reel Size: Ø381 mm Reel QTY: 1,000 pcs per reel

.....



REVISION HISTORY

rev.	description	date	
1.0	initial release	12/08/2016	
1.01	added storage and drying conditions	06/06/2017	

The revision history provided is for informational purposes only and is believed to be accurate.



Headquarters 20050 SW 112th Ave. Tualatin, OR 97062 800.275.4899

Fax 503.612.2383 **cui**.com techsupport@cui.com

CUI offers a one (1) year limited warranty. Complete warranty information is listed on our website.

.....

CUI reserves the right to make changes to the product at any time without notice. Information provided by CUI is believed to be accurate and reliable. However, no responsibility is assumed by CUI for its use, nor for any infringements of patents or other rights of third parties which may result from its use.

CUI products are not authorized or warranted for use as critical components in equipment that requires an extremely high level of reliability. A critical component is any component of a life support device or system whose failure to perform can be reasonably expected to cause the failure of the life support device or system, or to affect its safety or effectiveness.