

date 12/21/2011

page 1 of 3

SERIES: SJ1-353 **DESCRIPTION:** 3.5 MM AUDIO JACKS

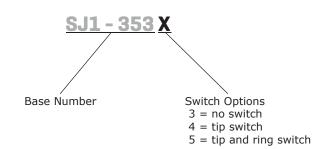
FEATURES

- low profile design
- threaded with nut
- switch options include:
- no switch
- tip switch
- tip and ring switch





PART NUMBER KEY



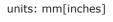
SPECIFICATIONS

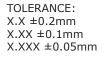
parameter	conditions/description	min	typ	max	units
rated input voltage			12		Vdc
rated input current				1	Α
contact resistance	between terminal and mating plug between terminal in a closed circuit*			50 30	$m\Omega$
insulation resistance	at 500 Vdc	100			МΩ
voltage withstand	at 50/60Hz for 1 minute			500	Vac
insertion/withdrawl force		0.3		3	kg
terminal strength	any direction for 10 seconds			500	g
operating temperature		-25		85	°C
life			5,000		cycles

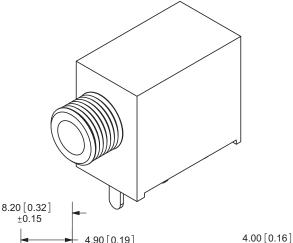
SOLDERABILITY

parameter	conditions/description	min	typ	max	units
wave soldering	dipped in solder pot for 5±0.5 seconds at	255	260	265	°C

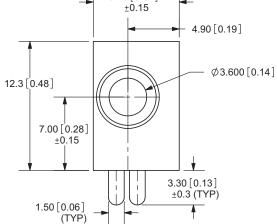
MECHANICAL DRAWING

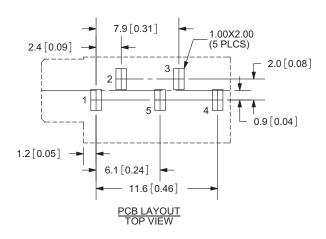


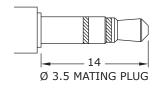


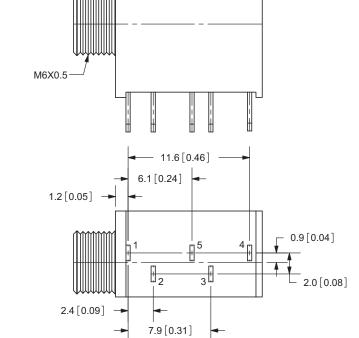


	MATERIAL	PLATING
terminal 1	brass	tin
terminal 2	brass	tin
terminal 3	brass	tin
terminal 4	brass	tin
terminal 5	brass	tin
bushing	brass	nickel
spring	stainless steel	
plastic	PBT	



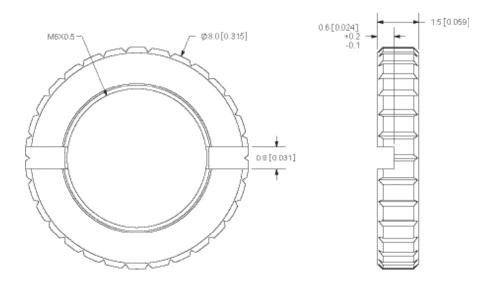






14.0 [0.55]

Model No.	SJ1-3533	SJ1-3534	SJ1-3535	
Schematic	○1 ○3 ○2	01 03 04 02	01 03 05 04 02	
PIN				
1	sleeve	sleeve	sleeve	
2	tip	tip	tip	
3	ring	ring	ring	
4	NP	tip switch	tip switch	
5	NP	NP	ring switch	



REVISION HISTORY

rev.	description	date
1.0	initial release	12/01/2005
1.01	new template applied	12/21/2011

The revision history provided is for informational purposes only and is believed to be accurate.



Headquarters 20050 SW 112th Ave. Tualatin, OR 97062 800.275.4899

Fax 503.612.2383 cui.com techsupport@cui.com

CUI offers a one (1) year limited warranty. Complete warranty information is listed on our website.

CUI reserves the right to make changes to the product at any time without notice. Information provided by CUI is believed to be accurate and reliable. However, no responsibility is assumed by CUI for its use, nor for any infringements of patents or other rights of third parties which may result from its use.