Infrared light emitting diode, top view type ROHM SIR-568ST3F

The SIR-568ST3F has the response speed and luminous output necessary for image transmission in audio-visualapplications. It can support almost all types of optical transmission through air, including audio and data transmission. The luminous output is 13mW and the cutoff frequency is 50MHz.

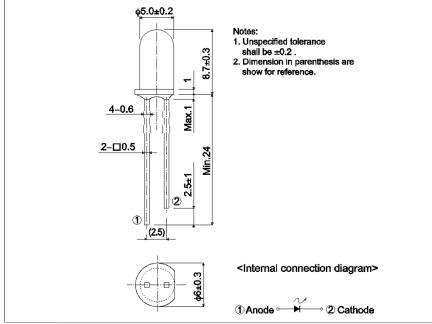
Applications

- Transmission of images from a video cassette recorder to a television.
- ETransmission of audio signals between audio devices. ٠
- High speed data transmission.

Features

- 1) High luminous output 13mW.
- 2) Fast response is possible 50MHz cutoff frequency.

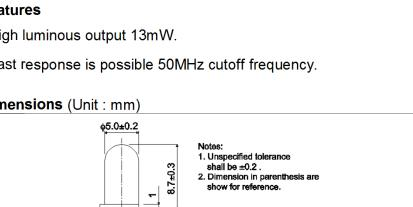
Dimensions (Unit : mm)



●Absolute maximum ratings (T_a = 25°C)

Parameter	Symbol	Value	Unit	
Forward current	١ _F	100	mA	
Reverse voltage	V _R	4.0	V	
Power dissipation	P _D	230	mW	
Pulse forward current	I _{FP} *	500	mA	
Operating temperature	T _{opr}	-25 to +85	25 to +85 °C	
Storage temperature	T _{stg}	-40 to +85	°C	

*Pulse width = 0.1 msec, duty ratio 1%



Outline

•Electrical and optical characteristics ($T_a = 25^{\circ}C$)

Parameter		Symbol	Conditions	Values			Unit
				Min.	Тур.	Max.	Unit
Optical output		Po	I _F =50mA	-	13	-	mW
Emitting strength		Ι _Ε	I _F =50mA	18	38	-	mW/sr
Forward voltage		V _F	I _F =50mA	-	1.6	2.1	V
Reverse current		I _R	V _R =2V	-	-	10	μA
Peak light emitting wavelength		λ _p	I _F =20mA	-	850	-	nm
Spectral line half width		Δλ	I _F =20mA	-	40	-	nm
Half-viewing angle		θ _{1/2}	I _F =50mA	-	±13	-	deg
Deenenee time	Rise time	tr	I _F =50mA	-	8.0	-	μS
Response time	Fall time	tf	I _F =50mA	-	6.0	-	μS
Cut-off frequency		f _C	I _F =30mA DC+20mA p-p	-	50	-	MHz

•Electrical and optical characteristics curves

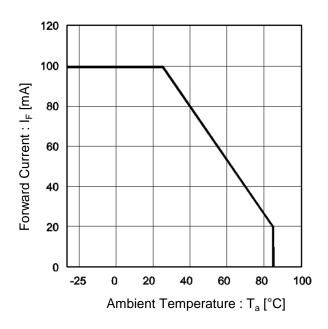


Fig.1 Forward Current Falloff

Fig.2 Forward Current vs. Forward Voltage

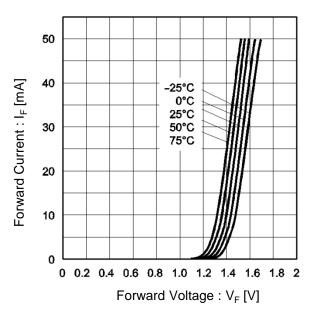
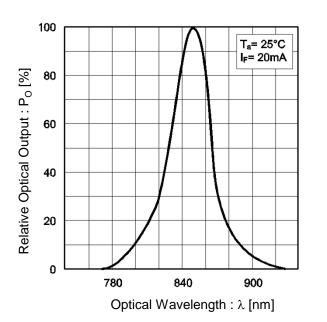
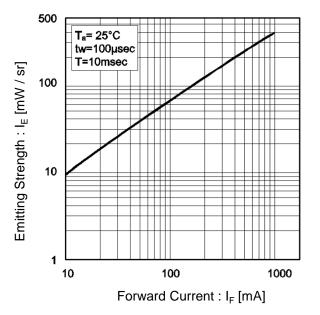


Fig.3 Wavelength

Fig.4 Emitting Strength vs. Forward Current





•Electrical and optical characteristics curves

Fig.5 Relative Emitter Strength

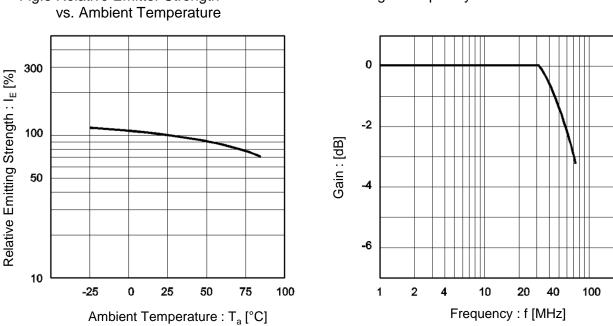
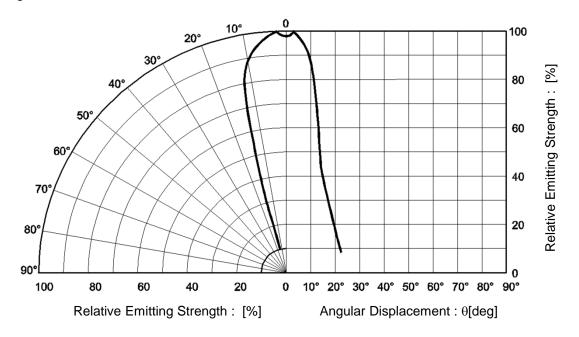


Fig.6 Frequency Characteristics

Fig.7 Directional Pattern



	Notes				
1)	The information contained herein is subject to change without notice.				
2)	Before you use our Products, please contact our sales representative and verify the latest specifica- tions :				
3)	Although ROHM is continuously working to improve product reliability and quality, semicon- ductors can break down and malfunction due to various factors. Therefore, in order to prevent personal injury or fire arising from failure, please take safety measures such as complying with the derating characteristics, implementing redundant and fire prevention designs, and utilizing backups and fail-safe procedures. ROHM shall have no responsibility for any damages arising out of the use of our Poducts beyond the rating specified by ROHM.				
4)	Examples of application circuits, circuit constants and any other information contained herein are provided only to illustrate the standard usage and operations of the Products. The peripheral conditions must be taken into account when designing circuits for mass production.				
5)	The technical information specified herein is intended only to show the typical functions of and examples of application circuits for the Products. ROHM does not grant you, explicitly or implicitly, any license to use or exercise intellectual property or other rights held by ROHM or any other parties. ROHM shall have no responsibility whatsoever for any dispute arising out of the use of such technical information.				
6)	The Products are intended for use in general electronic equipment (i.e. AV/OA devices, communi- cation, consumer systems, gaming/entertainment sets) as well as the applications indicated in this document.				
7)	The Products specified in this document are not designed to be radiation tolerant.				
8)	For use of our Products in applications requiring a high degree of reliability (as exemplified below), please contact and consult with a ROHM representative : transportation equipment (i.e. cars, ships, trains), primary communication equipment, traffic lights, fire/crime prevention, safety equipment, medical systems, servers, solar cells, and power transmission systems.				
9)	Do not use our Products in applications requiring extremely high reliability, such as aerospace equipment, nuclear power control systems, and submarine repeaters.				
10)	ROHM shall have no responsibility for any damages or injury arising from non-compliance with the recommended usage conditions and specifications contained herein.				
11)	ROHM has used reasonable care to ensur the accuracy of the information contained in this document. However, ROHM does not warrants that such information is error-free, and ROHM shall have no responsibility for any damages arising from any inaccuracy or misprint of such information.				
12)	Please use the Products in accordance with any applicable environmental laws and regulations, such as the RoHS Directive. For more details, including RoHS compatibility, please contact a ROHM sales office. ROHM shall have no responsibility for any damages or losses resulting non-compliance with any applicable laws or regulations.				
13)	When providing our Products and technologies contained in this document to other countries, you must abide by the procedures and provisions stipulated in all applicable export laws and regulations, including without limitation the US Export Administration Regulations and the Foreign Exchange and Foreign Trade Act.				
14)	This document, in part or in whole, may not be reprinted or reproduced without prior consent of ROHM.				



Thank you for your accessing to ROHM product informations. More detail product informations and catalogs are available, please contact us.

ROHM Customer Support System

http://www.rohm.com/contact/