

date 03/14/2018

page 1 of 6

DESCRIPTION: AC-DC POWER SUPPLY SERIES: SDI30-U

FEATURES

- up to 30 W continuous power
- DoE Level VI, CoC Tier 2 efficiency
- universal input voltage range
- compact size
- no load power consumption < 0.075 W
- over voltage and short circuit protections
- UL/cUL, GS, and PSE safety approvals
- custom designs available









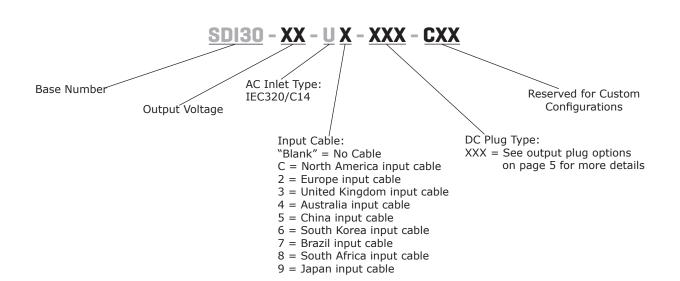


MODEL	output voltage	output current	output power	ripple and noise¹	efficiency level ²
	(Vdc)	max (A)	max (W)	max (mVp-p)	
SDI30-12-U	12	2.5	30	200	VI
SDI30-15-U	15	2	30	200	VI
SDI30-19-U	19	1.6	30	300	VI
SDI30-24-U	24	1.25	30	300	VI

1. Measured at $100\sim240$ Vac input, full load, 20 MHz bandwidth oscilloscope, output terminated with a $10~\mu F$ aluminum electrolytic and $0.1~\mu F$ ceramic capacitor. Notes:

2. CoC Tier 2 compliant

PART NUMBER KEY



date 03/14/2018 | page 2 of 6

INPUT

parameter	conditions/description	min	typ	max	units
voltage		90		264	Vac
frequency		47		63	Hz
current				1	А
leakage current				3.5	mA
no load power consump	ption			0.075	W

OUTPUT

parameter	conditions/description	min	typ	max	units
load regulation			±5		%

PROTECTIONS

parameter	conditions/description	min	typ	max	units
	12 Vdc output model			16	Vdc
	15 Vdc output model			22	Vdc
over voltage protection	19 Vdc output model			27	Vdc
	24 Vdc output model			32	Vdc
	12 Vdc output model			4	Α
	15 Vdc output model			4	Α
over current protection	19 Vdc output model			4	Α
	24 Vdc output model			2.8	Α
short circuit protection	output shut down, auto recovery				

SAFETY & COMPLIANCE

parameter	conditions/description	min	typ	max	units
isolation voltage	input to output at 10 mA for 1 minute		1,500 2,121		Vac Vdc
isolation resistance	input to output at 500 Vdc	100			MΩ
safety approvals	UL/cUL, GS, PSE				
EMI/EMC	FCC Part 15B Class B, CE				
RoHS	2011/65/FU				

ENVIRONMENTAL

parameter	conditions/description	min	typ	max	units
operating temperature		0		40	°C
storage temperature		-10		70	°C
operating humidity	non-condensing	20		80	%
storage humidity	non-condensing	10		90	%

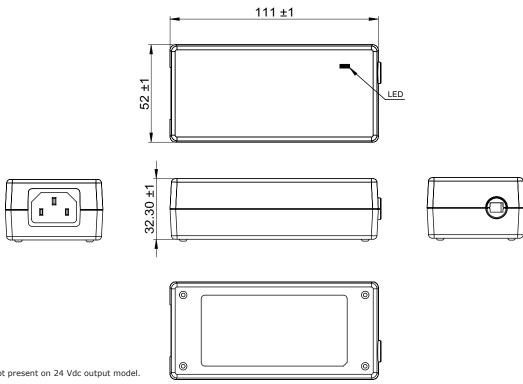
date 03/14/2018 | page 3 of 6

MECHANICAL

parameter	conditions/description	min	typ	max	units
dimensions	111 x 52 x 32.3				mm
inlet plug	IEC320/C14				
weight	without AC cord with AC cord		240 270		g g

MECHANICAL DRAWING





Note: 1. LED indicator is not present on 24 Vdc output model.

DC CORD

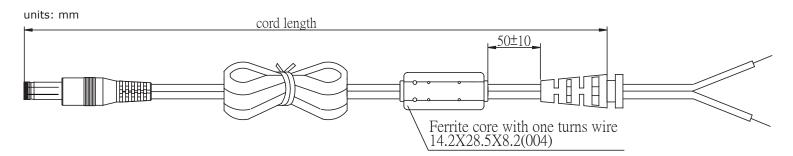
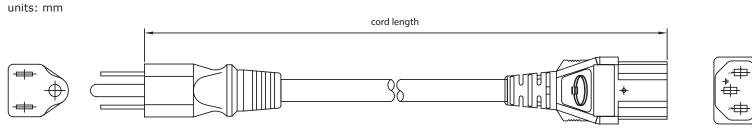


Table 1

MODEL NO.	CABLE	CORD LENGTH
SDI30-12-U	UL2468, 16 AWG	1,530 mm ±100
SDI30-15-U	UL2468, 18 AWG	1,530 mm ±100
SDI30-19-U	UL2468, 20 AWG	1,530 mm ±100
SDI30-24-U	UL2468, 20 AWG	1,530 mm ±100

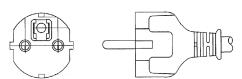
AC CORD



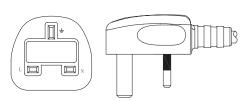
NORTH AMERICA



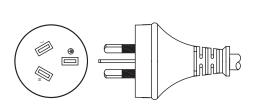




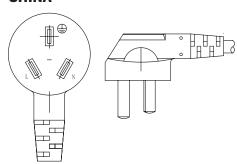
UNITED KINGDOM



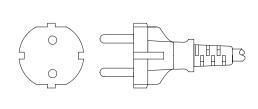
AUSTRALIA



CHINA



SOUTH KOREA

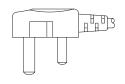


BRAZIL



P P B B

SOUTH AFRICA



JAPAN

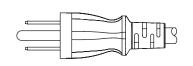
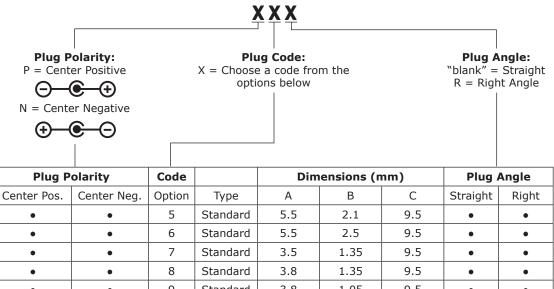


Table 2

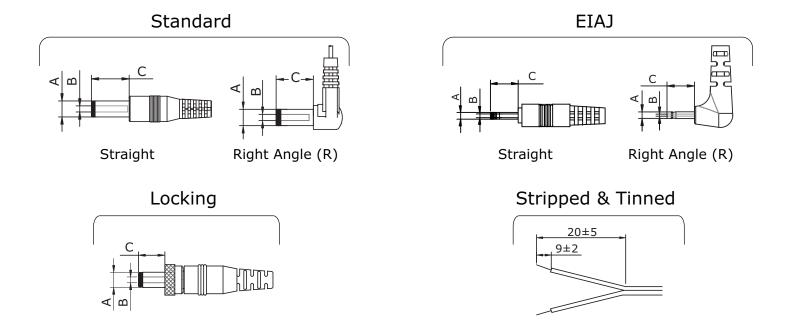
AC INPUT	CORD LENGTH
North America	1,830 mm +200/-30
Europe	1,830 mm +200/-30
United Kingdom	1,830 mm +200/-30
Australia	1,830 mm +200/-30
China	1,830 mm +200/-30
South Korea	1,830 mm ±30
Brazil	1,830 mm ±30
South Africa 1,830 mm ±30	
Japan	1,830 mm ±30

DC PLUG TYPE PART NUMBER KEY



9 Standard 3.8 1.05 9.5 • 5.5 10 Locking 2.1 9.5 N/A 5.5 2.5 Locking 9.5 11 N/A 12 EIAJ-1 2.35 0.7 9.5 • 13 EIAJ-2 4.0 1.7 9.5 4.75 EIAJ-3 1.7 9.5 14 N/A N/A ST Stripped & Tinned N/A N/A

1. Contact CUI for additional plug options



REVISION HISTORY

rev.	description	date
1.0	initial release	11/15/2016
1.01	updated datasheet	03/14/2018

The revision history provided is for informational purposes only and is believed to be accurate.



Headquarters 20050 SW 112th Ave. Tualatin, OR 97062 800.275.4899

Fax 503.612.2383 cui.com techsupport@cui.com

This device complies with part 15 of the FCC Rules. Operation is subject to the following two conditions:

- (1) This device may not cause harmful interference, and
- (2) this device must accept any interference received, including interference that may cause undesired operation.

CUI offers a one (1) year limited warranty. Complete warranty information is listed on our website.

CUI reserves the right to make changes to the product at any time without notice. Information provided by CUI is believed to be accurate and reliable. However, no responsibility is assumed by CUI for its use, nor for any infringements of patents or other rights of third parties which may result from its use.

CUI products are not authorized or warranted for use as critical components in equipment that requires an extremely high level of reliability. A critical component is any component of a life support device or system whose failure to perform can be reasonably expected to cause the failure of the life support device or system, or to affect its safety or effectiveness.