

SILICON TRANSISTOR

NE68039 / 2SC4095 Part No.

MICROWAVE LOW NOISE AMPLIFIER NPN SILICON EPITAXIAL TRANSISTOR 4 PINS MINI MOLD

DESCRIPTION

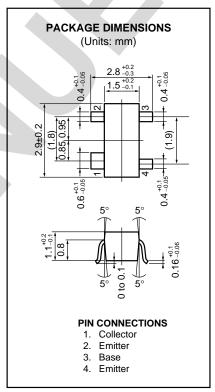
The NE68039 / 2SC4095 is an NPN epitaxial silicon transistor designed for use in low-noise and small signal amplifiers from VHF band to UHF band. NE68039 / 2SC4095 features excellent power gain with very low-noise figures. NE68039 / 2SC4095 employs direct nitiride passivated base surface process (DNP process) which is a proprietary new fabrication technique which provides excellent noise figures at high current values. This allows excellent associated gain and very wide dynamic range.

FEATURES

- NF = 1.8 dB TYP. @ f = 2.0 GHz, VcE = 6 V, Ic = 5 mA
- $|S_{21e}|^2 = 9.5 \text{ dB TYP.}$ @ f = 2.0 GHz, $V_{CE} = 6 \text{ V}$, $I_{C} = 10 \text{ mA}$

ABSOLUTE MAXIMUM RATINGS (TA = 25 °C)

Collector to Base Voltage	Vсво	20	V
Collector to Emitter Voltage	VCEO	10	V
Emitter to Base Voltage	Vево	1.5	V
Collector Current	Ic	35	mΑ
Total Power Dissipation	Рт	200	mW
Junction Temperature	Tj	150	$^{\circ}\text{C}$
Storage Temperature	Tstg	-65 to +150	°C



ELECTRICAL CHARACTERISTICS (TA = 25 °C)

CHARACTERISTIC	SYMBOL	MIN.	TYP.	MAX.	UNIT	TEST CONDITIONS
Collector Cutoff Current	Ісво			1.0	μА	VCB = 10 V, IE = 0
Emitter Cutoff Current	Ієво			1.0	μА	V _{EB} = 1 V, I _C = 0
DC Current Gain	hfe	50	100	250		Vce = 6 V, Ic = 10 mA
Gain Bandwidth Product	f⊤		10		GHz	Vce = 6 V, Ic = 10 mA f = 1.0 GHz
Feed-Back Capacitance	Cre		0.25	0.8	pF	VcB = 10 V, IE = 0, f = 1.0 MHz
Insertion Power Gain	S _{21e} ²	7.5	9.5		dB	Vce = 6 V, Ic = 10 mA, f = 2.0 GHz
Maximum Available Gain	MAG		12		dB	Vce = 6 V, Ic = 10 mA, f = 2.0 GHz
Noise Figure	NF		1.8	3.0	dB	VcE = 6 V, Ic = 5 mA, f = 2.0 GHz

hFE Classification

Class	R46/RDF *	R47/RDG *	R48/RDH *
Marking	R46	R47	R48
hfe	50 to 100	80 to 160	125 to 250

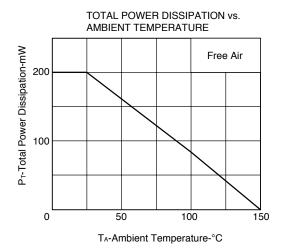
ORDERING INFORMATION

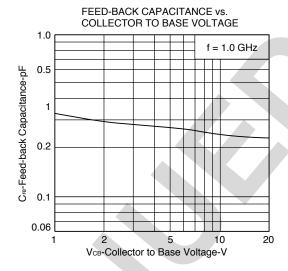
Part Number	Order Number	Quantity
NE68039-T1 2SC4095-T1	NE68039-T1-A 2SC4095-T1-A	3 kpcs/Reel

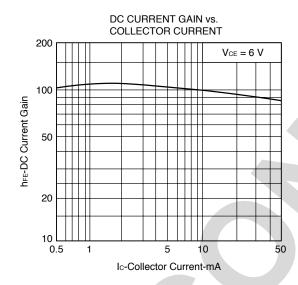
Document No. P10367EJ2V1DS00 (2nd edition) Date Published March 1997 N

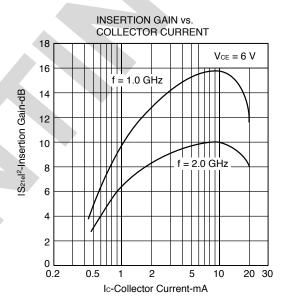
^{*} Old Specification / New Specification

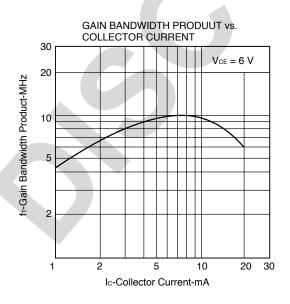
TYPICAL CHARACTERISTICS (TA = 25 °C)

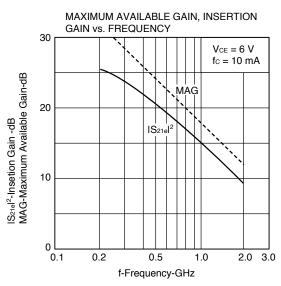


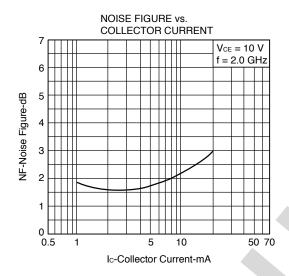












S-PARAMETER

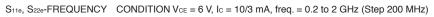
 \mbox{Vce} = 6.0 V, Ic = 3.0 mA, Zo = 50 Ω

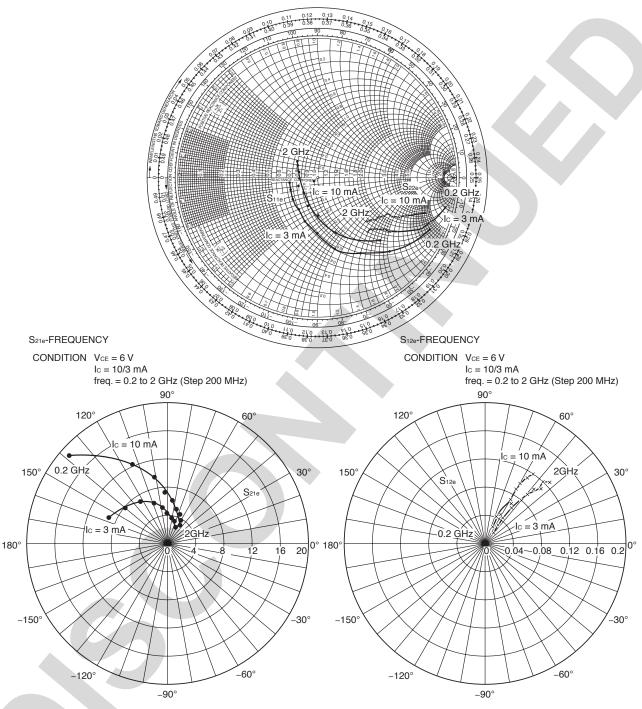
S ₁₁	∠ S ₁₁	S ₂₁	∠ S ₂₁	S ₁₂	∠ S ₁₂	S ₂₂	∠ S 22
0.870	-24.2	9.193	155.6	0.031	53.6	0.946	-12.8
0.747	-44.6	7.780	136.6	0.040	66.2	0.876	-20.7
0.628	-59.8	7.058	122.1	0.064	54.7	0.816	-26.4
0.516	-75.1	5.675	109.4	0.066	56.0	0.743	-30.9
0.400	-87.7	5.180	99.6	0.090	49.4	0.689	-33.0
0.327	-103.4	4.269	89.8	0.084	47.9	0.654	-35.7
0.262	-118.7	3.950	81.7	0.106	48.5	0.604	-37.7
0.231	-135.5	3.406	74.0	0.105	42.1	0.581	- 41.5
0.205	-155.3	3.290	66.4	0.126	46.4	0.548	-43.9
0.196	-170.6	2.867	60.8	0.124	40.9	0.529	-47.1
	0.870 0.747 0.628 0.516 0.400 0.327 0.262 0.231 0.205	0.870 -24.2 0.747 -44.6 0.628 -59.8 0.516 -75.1 0.400 -87.7 0.327 -103.4 0.262 -118.7 0.231 -135.5 0.205 -155.3	0.870 -24.2 9.193 0.747 -44.6 7.780 0.628 -59.8 7.058 0.516 -75.1 5.675 0.400 -87.7 5.180 0.327 -103.4 4.269 0.262 -118.7 3.950 0.231 -135.5 3.406 0.205 -155.3 3.290	0.870 -24.2 9.193 155.6 0.747 -44.6 7.780 136.6 0.628 -59.8 7.058 122.1 0.516 -75.1 5.675 109.4 0.400 -87.7 5.180 99.6 0.327 -103.4 4.269 89.8 0.262 -118.7 3.950 81.7 0.231 -135.5 3.406 74.0 0.205 -155.3 3.290 66.4	0.870 -24.2 9.193 155.6 0.031 0.747 -44.6 7.780 136.6 0.040 0.628 -59.8 7.058 122.1 0.064 0.516 -75.1 5.675 109.4 0.066 0.400 -87.7 5.180 99.6 0.090 0.327 -103.4 4.269 89.8 0.084 0.262 -118.7 3.950 81.7 0.106 0.231 -135.5 3.406 74.0 0.105 0.205 -155.3 3.290 66.4 0.126	0.870 -24.2 9.193 155.6 0.031 53.6 0.747 -44.6 7.780 136.6 0.040 66.2 0.628 -59.8 7.058 122.1 0.064 54.7 0.516 -75.1 5.675 109.4 0.066 56.0 0.400 -87.7 5.180 99.6 0.090 49.4 0.327 -103.4 4.269 89.8 0.084 47.9 0.262 -118.7 3.950 81.7 0.106 48.5 0.231 -135.5 3.406 74.0 0.105 42.1 0.205 -155.3 3.290 66.4 0.126 46.4	0.870 -24.2 9.193 155.6 0.031 53.6 0.946 0.747 -44.6 7.780 136.6 0.040 66.2 0.876 0.628 -59.8 7.058 122.1 0.064 54.7 0.816 0.516 -75.1 5.675 109.4 0.066 56.0 0.743 0.400 -87.7 5.180 99.6 0.090 49.4 0.689 0.327 -103.4 4.269 89.8 0.084 47.9 0.654 0.262 -118.7 3.950 81.7 0.106 48.5 0.604 0.231 -135.5 3.406 74.0 0.105 42.1 0.581 0.205 -155.3 3.290 66.4 0.126 46.4 0.548

VcE 6.0 V, Ic = 10.0 mA, Zo = 50 Ω

f (MHz)	S ₁₁	∠ S ₁₁	S ₂₁	∠ S ₂₁	S ₁₂	∠ S ₁₂	S22	∠ S 22
200	0.671	-43.5	18.685	137.9	0.023	52.1	0.832	- 19.0
400	0.458	-68.7	12.702	115.2	0.029	62.2	0.710	-23.9
600	0.319	-83.7	9.895	102.8	0.046	54.4	0.649	-26.0
800	.0239	-101.9	7.275	92.3	0.049	63.1	0.600	– 27.5
1000	0.172	-119.3	6.261	85.1	0.067	58.6	0.578	-28.4
1200	0.149	-141.4	5.038	77.4	0.070	57.9	0.559	-30.3
1400	0.131	-163.0	4.597	71.0	0.088	56.1	0.527	-32.5
1600	0.132	179.6	3.927	64.8	0.094	54.0	0.514	- 35.7
1800	0.150	160.0	3.743	58.8	0.113	55.3	0.494	-38.1
2000	0.163	150.1	3.233	54.5	0.115	50.0	0.478	-41.6

S-PARAMETER





RECOMMENDED SOLDERING CONDTITIONS

The following conditions (see table below) must be met then soldering this product. Please consult with our sales offices in case other soldering process is used, or in case soldering is done under different contions.

TYPES OF SURFACE MOUNT DEVICE

For more details, refer to our document "SMT MANUAL" (IEI-1207).

NE68039 / 2SC4095

Soldering process		Symbol	
Infrared ray reflow	Peak package's surface tem Reflow time: Number of reflow process:	IR30-00-1	
VPS	Peak package's surface tem Reflow time: Number of reflow process:	perature: 215 °C or below, 40 seconds or below (200 °C or higher), 1, Exposure limit*: None	VP15-00-1
Wave soldering	Solder temperature: Flow time: Number of reflow process:	260 °C or below, 10 seconds or below, 1, Exposure limit*: None	WS60-00-1
Partial heating method	Terminal temperature: Flow time: Exposure limit*:	300 °C or below, 3 seconds or below, None	0

^{*:} Exposure limit before soldering after dry-pack package is opened. Storage conditions: 25 °C and relative humidity at 65 % or less.

Note: Do not apply more than a single process at once, except for "Partial heating method".

NOTICE

- 1. Descriptions of circuits, software and other related information in this document are provided only to illustrate the operation of semiconductor products and application examples. You are fully responsible for the incorporation of these circuits, software, and information in the design of your equipment. California Eastern Laboratories and Renesas Electronics assumes no responsibility for any losses incurred by you or third parties arising from the use of these circuits, software, or information.
- 2. California Eastern Laboratories has used reasonable care in preparing the information included in this document, but California Eastern Laboratories does not warrant that such information is error free. California Eastern Laboratories and Renesas Electronics assumes no liability whatsoever for any damages incurred by you resulting from errors in or omissions from the information included herein.
- 3. California Eastern Laboratories and Renesas Electronics do not assume any liability for infringement of patents, copyrights, or other intellectual property rights of third parties by or arising from the use of Renesas Electronics products or technical information described in this document. No license, express, implied or otherwise, is granted hereby under any patents, copyrights or other intellectual property rights of California Eastern Laboratories or Renesas Electronics or others.
- 4. You should not alter, modify, copy, or otherwise misappropriate any Renesas Electronics product, whether in whole or in part. California Eastern Laboratories and Renesas Electronics assume no responsibility for any losses incurred by you or third parties arising from such alteration, modification, copy or otherwise misappropriation of Renesas Electronics product.
- 5. Renesas Electronics products are classified according to the following two quality grades: "Standard" and "High Quality". The recommended applications for each Renesas Electronics product depends on the product's quality grade, as indicated below. "Standard": Computers; office equipment; communications equipment; test and measurement equipment; audio and visual equipment; home electronic appliances; machine tools; personal electronic equipment; and industrial robots etc. "High Quality": Transportation equipment (automobiles, trains, ships, etc.); traffic control systems; anti-disaster systems; anti-crime systems; and safety equipment etc. Renesas Electronics products are neither intended nor authorized for use in products or systems that may pose a direct threat to human life or bodily injury (artificial life support devices or systems, surgical implantations etc.), or may cause serious property damages (nuclear reactor control systems, military equipment etc.). You must check the quality grade of each Renesas Electronics product before using it in a particular application. You may not use any Renesas Electronics product for any application for which it is not intended. California Eastern Laboratories and Renesas Electronics product for which the product is not intended by California Eastern Laboratories or Renesas Electronics.
- 6. You should use the Renesas Electronics products described in this document within the range specified by California Eastern Laboratories, especially with respect to the maximum rating, operating supply voltage range, movement power voltage range, heat radiation characteristics, installation and other product characteristics. California Eastern Laboratories shall have no liability for malfunctions or damages arising out of the use of Renesas Electronics products beyond such specified ranges.
- 7. Although Renesas Electronics endeavors to improve the quality and reliability of its products, semiconductor products have specific characteristics such as the occurrence of failure at a certain rate and malfunctions under certain use conditions. Further, Renesas Electronics products are not subject to radiation resistance design. Please be sure to implement safety measures to guard them against the possibility of physical injury, and injury or damage caused by fire in the event of the failure of a Renesas Electronics product, such as safety design for hardware and software including but not limited to redundancy, fire control and malfunction prevention, appropriate treatment for aging degradation or any other appropriate measures. Because the evaluation of microcomputer software alone is very difficult, please evaluate the safety of the final products or systems manufactured by you.
- 8. Please contact a California Eastern Laboratories sales office for details as to environmental matters such as the environmental compatibility of each Renesas Electronics product. Please use Renesas Electronics products in compliance with all applicable laws and regulations that regulate the inclusion or use of controlled substances, including without limitation, the EU RoHS Directive. California Eastern Laboratories and Renesas Electronics assume no liability for damages or losses occurring as a result of your noncompliance with applicable laws and regulations.
- 9. Renesas Electronics products and technology may not be used for or incorporated into any products or systems whose manufacture, use, or sale is prohibited under any applicable domestic or foreign laws or regulations. You should not use Renesas Electronics products or technology described in this document for any purpose relating to military applications or use by the military, including but not limited to the development of weapons of mass destruction. When exporting the Renesas Electronics products or technology described in this document, you should comply with the applicable export control laws and regulations and follow the procedures required by such laws and regulations.
- 10. It is the responsibility of the buyer or distributor of California Eastern Laboratories, who distributes, disposes of, or otherwise places the Renesas Electronics product with a third party, to notify such third party in advance of the contents and conditions set forth in this document, California Eastern Laboratories and Renesas Electronics assume no responsibility for any losses incurred by you or third parties as a result of unauthorized use of Renesas Electronics products.
- 11. This document may not be reproduced or duplicated in any form, in whole or in part, without prior written consent of California Eastern Laboratories.
- 12. Please contact a California Eastern Laboratories sales office if you have any questions regarding the information contained in this document or Renesas Electronics products, or if you have any other inquiries.
- NOTE 1: "Renesas Electronics" as used in this document means Renesas Electronics Corporation and also includes its majority-owned subsidiaries.
- NOTE 2: "Renesas Electronics product(s)" means any product developed or manufactured by or for Renesas Electronics.
- NOTE 3: Products and product information are subject to change without notice.

CEL Headquarters • 4590 Patrick Henry Drive, Santa Clara, CA 95054 • Phone (408) 919-2500 • www.cel.com

For a complete list of sales offices, representatives and distributors,
Please visit our website: www.cel.com/contactus