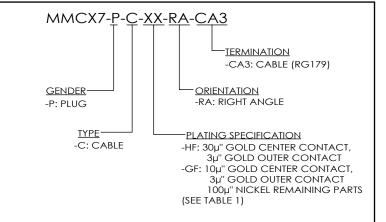
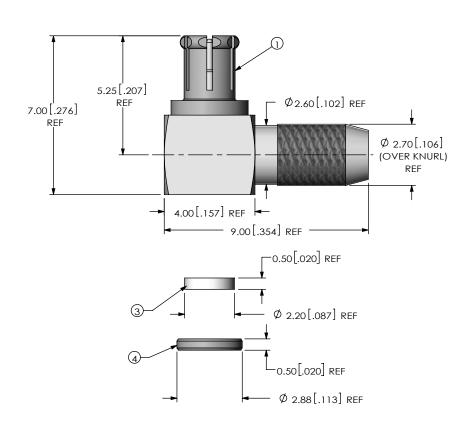
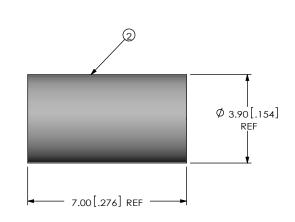
REVISION E

DESIGNED & DIMENSIONED IN MILLIMETERS[INCHES]

TABLE 1			
ITEM	COMPONENT	-HF	-GF
1	SUB ASSEMBLY	SUB-GRF7V-P-C-HF-RA-CA3	SUB-GRF7V-P-C-GF-RA-CA3
2	FERRULE	MCX-FER-001-F	MCX-FER-001-N
3	INSULATOR	MMCX-INS-001	
4	CAP	MMCX-CAP-001-F	MMCX-CAP-001-N







NOTES:

1. NOTE DELETED.
2. PRODUCT TO BE PACKAGED IN INDIVIDUAL KITS PER PACKAGING STANDARD CO-RF-WI-3040-M.

3. NOTE DELETED.

UNLESS OTHERWISE SPECIFIED, DIMENSIONS ARE IN MILLIMETERS. TOLERANCES ARE: DECIMALS ANGLES

X.X: ±0.3 [.01] X.XX: ±0.13 [.005] X.XXX: ±0.051 [.0020]

PROPRIETARY NOTE THIS DOCUMENT CONTAINS CONFIDENTIAL AND

PROPRIETARY INFORMATION AND ALL DESIGN. MANUFACTURING, REPRODUCTION, USE, PATENT RIGHTS AND SALES RIGHTS ARE EXPRESSLY RESERVED BY SAMTEC, INC. THIS DOCUMENT SHALL NOT BE DISCLOSED, IN WHOLE OR PART, TO ANY UNAUTHORIZED PERSON OR ENTITY NOR REPRODUCED, TRANSFERRED OR INCORPORATED IN ANY
OTHER PROJECT IN ANY MANNER WITHOUT THE EXPRESS

SHEET SCALE: 6:1

DO NOT SCALE DRAWING MATERIAL:

SHELL: BeCu CABLE BODY, PIN, FERRULE, CAP: BRASS INSULATOR: PTFE



520 PARK EAST BLVD, NEW ALBANY, IN 47150 PHONE: 812-944-6733 FAX: 812-948-5047 e-Mail info@SAMTEC.com code 55322

TRUE 75 OHM, MMCX RIGHT ANGLE PLUG, RG179

MMCX7-P-C-XX-RA-CA3

BY: ALVIN W 10/08/2011 | SHEET 1 OF 2

