

2-Way 0º Power Divider 5 -1000 MHz

Rev. V4

Features

- · Surface Mount, Hermetically Sealed
- 2 Way, 0 Degree
- 260°C Reflow Compatible
- RoHS Compliant & Pb Free.
- RoHS version of ESSMJ-2-12-75TR
- 75 Ohm
- Available on Tape and Reel

Description

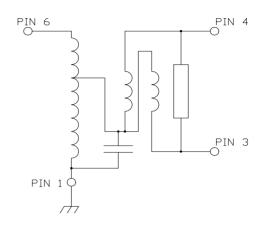
The MAPD-008108-C202C0 is a 2 Way 0° Power Divider in a low cost, surface mount package. Ideally suited for high volume CATV/Broadband applications.



Ordering Information

Part Number	Package		
MAPD-008108-C202C0	900 per reel		
MAPD-008108-C202TB	Customer Test Board		

Functional Schematic



Pin Configuration

Pin No.	Function		
1	Ground		
2, 5	No Connection		
3	Output Port 2		
4	Output Port 1		
6	Input		



2-Way 0º Power Divider 5 -1000 MHz

Rev. V4

Electrical Specifications: $T_A = +25$ °C, $Z_0 = 75 \Omega$

Parameter	Test Conditions	Units	Min.	Тур.	Max.
Insertion Loss	5 - 500 MHz 500 - 1000 MHz	dB	_	0.4 0.5	0.6 1.2
Isolation	5 - 600 MHz 600 - 1000 MHz	dB	20 17.5	35 30	_
Amplitude Unbalance	5 - 600 MHz 600 - 1000 MHz	dB	_	_	0.2 0.5
Phase Unbalance	5 - 100 MHz 100 - 500 MHz 500 - 1000 MHz	o	_	_	1.5 3.5 4.0
Output Return Loss	5 - 40 MHz 40 - 1000 MHz	dB	12 20	20 25	_
Input Return Loss	5 - 40 MHz 40 - 500 MHz 500 - 860 MHz 860 - 1000 MHz	dB	13.5 20 17 14	20 24 21 19	_
Insertion Loss Flatness	5 - 1000 MHz	dB	_	_	0.9

Absolute Maximum Ratings^{1,2}

Parameter	Absolute Maximum		
RF Power	1 Watt		
Internal Load Dissipation	0.125 Watt		
Pin Temp (10 sec.)	260°C		
Storage Temperature	-55°C to +100°C		
Operating Temperature	-40°C to +85°C		

Exceeding any one or combination of these limits may cause permanent damage to this device.

MACOM does not recommend sustained operation near these survivability limits.

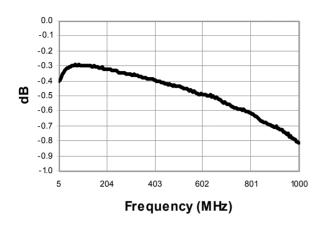


2-Way 0º Power Divider 5 -1000 MHz

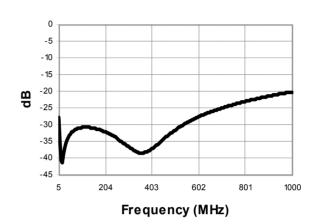
Rev. V4

Typical Performance Curves

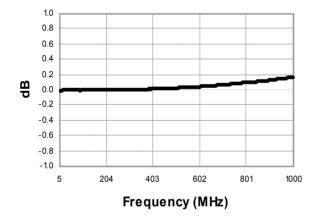
Insertion Loss



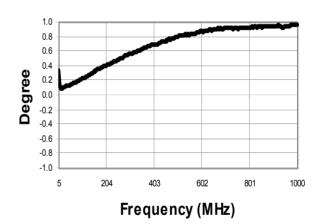
Isolation



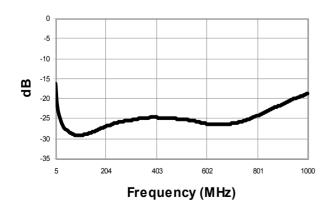
Amplitude Balance



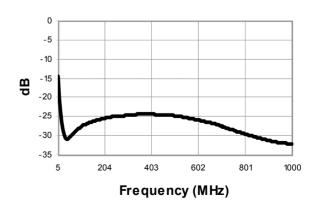
Phase Balance



Return Loss: Input



Return Loss: Output



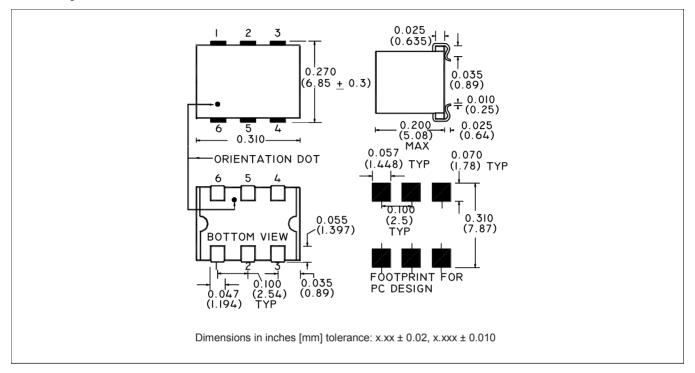
3



2-Way 0º Power Divider 5 -1000 MHz

Rev. V4

Case Style SM-44





2-Way 0º Power Divider 5 -1000 MHz

Rev. V4

MACOM Technology Solutions Inc. All rights reserved.

Information in this document is provided in connection with MACOM Technology Solutions Inc ("MACOM") products. These materials are provided by MACOM as a service to its customers and may be used for informational purposes only. Except as provided in MACOM's Terms and Conditions of Sale for such products or in any separate agreement related to this document, MACOM assumes no liability whatsoever. MACOM assumes no responsibility for errors or omissions in these materials. MACOM may make changes to specifications and product descriptions at any time, without notice. MACOM makes no commitment to update the information and shall have no responsibility whatsoever for conflicts or incompatibilities arising from future changes to its specifications and product descriptions. No license, express or implied, by estoppels or otherwise, to any intellectual property rights is granted by this document.

THESE MATERIALS ARE PROVIDED "AS IS" WITHOUT WARRANTY OF ANY KIND, EITHER EXPRESS OR IMPLIED, RELATING TO SALE AND/OR USE OF MACOM PRODUCTS INCLUDING LIABILITY OR WARRANTIES RELATING TO FITNESS FOR A PARTICULAR PURPOSE, CONSEQUENTIAL OR INCIDENTAL DAMAGES, MERCHANTABILITY, OR INFRINGEMENT OF ANY PATENT, COPYRIGHT OR OTHER INTELLECTUAL PROPERTY RIGHT. MACOM FURTHER DOES NOT WARRANT THE ACCURACY OR COMPLETENESS OF THE INFORMATION, TEXT, GRAPHICS OR OTHER ITEMS CONTAINED WITHIN THESE MATERIALS. MACOM SHALL NOT BE LIABLE FOR ANY SPECIAL, INDIRECT, INCIDENTAL, OR CONSEQUENTIAL DAMAGES, INCLUDING WITHOUT LIMITATION, LOST REVENUES OR LOST PROFITS, WHICH MAY RESULT FROM THE USE OF THESE MATERIALS.

MACOM products are not intended for use in medical, lifesaving or life sustaining applications. MACOM customers using or selling MACOM products for use in such applications do so at their own risk and agree to fully indemnify MACOM for any damages resulting from such improper use or sale.