
# ELECTRIC DOUBLE LAYER CAPACITORS "EVerCAP®"



Radial Lead Type, Lower Resistance

- Lower resistance type of JUM.
- Suited for Smart Meters.
- Lower temperature range (- 40 to +70°C).
- Compliant to the RoHS directive (2011/65/EU).

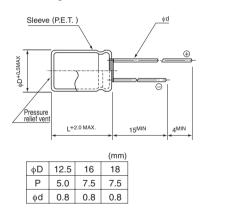




### Specifications

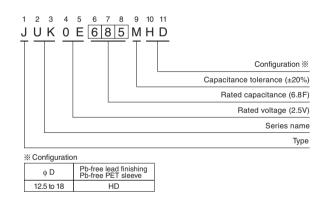
Item	Performance Characteristics						
Category Temperature Range	- 40 to +70°C						
Rated Voltage	2.5V						
Rated Capacitance	6.8 to 27F See Note						
Capacitance Tolerance	±20% , 20°C						
Stability at Low Temperature	Capacitance (– 40°C) / Capacitance (+20°C) ×100 ≥ 70% ESR (– 40°C) / ESR (+20°C) ≤ 7						
ESR, DCR*	Refer to the table below (20°C). *DC internal resistance						
Endurance	The specifications listed at right shall be met when the capacitors are restored to 20°C after the rated voltage is applied for 1000 hours at 70°C.	Capacitance change ESR	Within ±30% of the initial capacitance value 300% or less than the initial specified value				
Shelf Life	The specifications listed at right shall be met when the capacitors are restored to 20°C after storing the capacitors under no load for 1000 hours at 70°C.	Capacitance change ESR	Within ±30% of the initial capacitance value 300% or less than the initial specified value				
Humidity Endurance	The specifications listed at right shall be met when the capacitors are restored to 20°C after the rated voltage is applied for 500 hours at 40°C 90%RH.	Capacitance change ESR	Within ±30% of the initial capacitance value 300% or less than the initial specified value				
Marking	Printed with white color letter on black sleeve.						

## Drawing





# Type numbering system (Example : 2.5V 6.8F)



• Please refer to page 20 about the end seal configuration.

### Dimensions

Rated Voltage ( Code )	Rated Capacitance (F)	Code	ESR (Ω) (at 1kHz)	DCR≋ Typical (Ω)	Case size ∳ D × L (mm)
	6.8	685	0.075	0.085	12.5 × 31.5
2.5V	12	126	0.060	0.065	16×31.5
(0E)	18	186	0.055	0.055	18×31.5
	27	276	0.040	0.035	18×40

\* The listed DCR value is typical and therefore not a guaranteed value.

Note :

- The capacitance calculated from discharge time ( $\Delta T)$  with constant current ( i ) after 30minuite charge with rated voltage (2.5V).
- The discharge current ( i ) is 0.01  $\times$  rated capacitance (F).
- The discharge time ( $\Delta T$ ) measured between 2V and 1V with constant current.

The capacitance calculated bellow.

Capacitance (F) = i  $\times \Delta T$ 

