JJD

Screw Terminal Type, High Energy Density Type

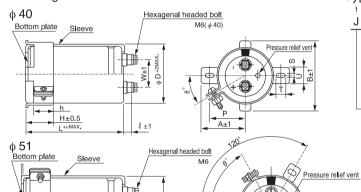
- High energy density.
- Suitable for electric power storage.
- Compliant to the RoHS directive (2011/65/EU).

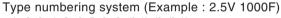


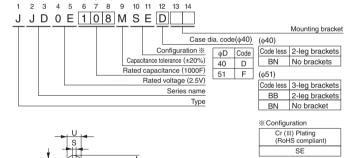
Specifications

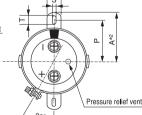
Item	Performance Characteristics			
Category Temperature Range	− 25 to +60°C			
Rated Voltage Range	2.5V			
Rated Capacitance Range	1000 to 2500F See Note			
Capacitance Tolerance	±20%, 20°C			
Stability at Temperature	Capacitance (- 25°C) / Capacitance (+20°C) ×100 ≥ 70% DCR (-25°C) / DCR(+20°C) ≤7			
DCR*	Refer to the table below (20°C). *DC internal resistance			
Endurance	The specifications listed at right shall be met when the capacitors are restored to 20°C after the rated voltage is applied for 2000 hours at 60°C.	Capacitance change DCR	Within ±30% of the initial capacitance value 300% or less than the initial specified value	
Shelf Life	The specifications listed at right shall be met when the capacitors are restored to 20°C after storing the capacitors under no load for 2000 hours at 60°C.	Capacitance change DCR	Within ±30% of the initial capacitance value 300% or less than the initial specified value	
Humidity Endurance	The specifications listed at right shall be met when the capacitors are restored to 20°C after the rated voltage is applied for 500 hours at 40°C 90%RH.	Capacitance change DCR	Within ±30% of the initial capacitance value 300% or less than the initial specified value	
Marking	Printed with white color letter on black sleeve.			

Drawing









Note:

The capacitance calculated from discharge time (ΔT) with constant current (i) after 30minuite charge with rated voltage (2.5V).

The discharge current (i) is 0.01 × rated capacitance (F).

The discharge time (ΔT) measured between 2V and 1V with constant current.

The capacitance calculated bellow. Capacitance (F) = $i \times \Delta T$

■ Dimensions

h

H ±1

Rated Voltage	Сар. Сар		DCR*	Case size		Ref. Weight
(Code)	(F)	code	Typical (mΩ)	φ (mm)	L (mm)	(g)
	1000	108	8.0	40	105	210
2.5V	1300	138	6.0	6.0 4.0 3.5	135	250
(0E)	2300	238	4.0		135	450
	2500	258	3.5		142	500

^{*} The listed DCR value is typical and therefore not a guaranteed value.

l ±1

ullet Dimensions of terminal pitch(W) and length(ℓ) and Normal dia. of bolt (mm)

φD	W	l	α	Nominal of bolt
40	18.8	9	3	M6
51	26.0	10	3	M6

Dimensions of mounting bracket (mm)

• Birrierioierie et meanting bracket					
Leg shape	3-Legs	2-Legs			
Symbol ϕD	51	40	51		
Р	32.5	27	33.2		
Α	38.5	32	40		
В	-	48	_		
Т	7.5	7.0	6.0		
S	5.0	3.5	4.5		
U	12	10	14		
θ°	60	45	30		
Н	20	17	25		
h	15	12	15		

Note)The brackets will be supplied in the separate box.