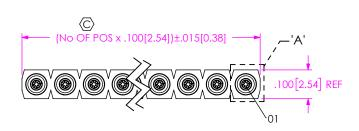
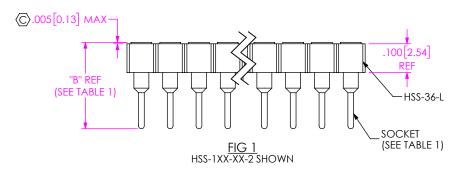
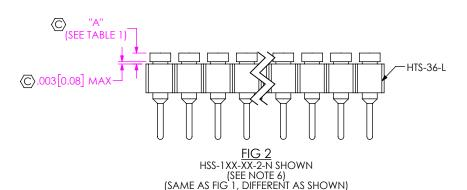


DO NOT SCALE FROM THIS PRINT







NOTES:

- 1. REPRESENTS A CRITICAL DIMENSION.
- 2. MAXIMUM CUT FLASH: .005[0.13] IN ALL AREAS EXCEPT BAR BREAK OFF AREA; .012[0.31] IN BAR BREAK OFF AREA
- 3. MINIMUM PUSHOUT FORCE: 5 LB
- 5. FOR STYLE -5 & ANY -N OPTION, USE HTS-36-L AND INSERT PIN ON COUNTERBORE SIDE.
- -6. OPERATOR MUST VERIFY CORRECT PIN BY CHECKING THE NUMBER OF CLIPS. 7. POSTIONS 1 - 4 AND ANY BODY/LEAD STYLES NOT LISTED IN THE TUBE TABLE TO BE PACKAGED IN BULK.

HSS-1XX-XX-XX-X

No OF POSITIONS -01 THRU -36 (PER ROW) **OPTION** -N: NON-FLUSH (SEE NOTE 5) **INOT AVAILABLE ON LEAD STYLES** -5A, -7, -8, -21A, -21B, -21C, -23, -28, & -29)

<u>OPTION</u> -L: LOCKING LEAD (ONLY AVAILABLE WITH LEAD STYLES -2 & -22) (ONLY AVAILABLE WITH -T PLATING)

(SEE SOCKET SPECIFICATION, TABLE 1)

PLATING SPECIFICATION
-G: 30µ" GOLD ON CONTACT, 10µ" GOLD ON SHELL -T: 30µ" GOLD ON CONTACT,

MÄTTE TIN ON SHELL -TT: MATTE TIN ON CONTACT, MATTE TIN ON SHELL

(NOT AVAILABLE ON LEAD STYLES -21A THRU -39)

-S: 10µ" SELECTIVE GOLD ON CONTACT, MÄTTE TIN ON SHELL

(ONLY AVAILABLE ON LEAD STYLES -2 & -22) FOR LOCKING LEAD OPTION, USE SC-1L1-GT)

DETAIL 'A SCALE 6: (SEE TABLE 1 & NOTE 6)

TABLE 1 - HSS LEAD STYLES							
LEAD STYLE	SOCKET	"A" (-N OPTION ONLY)		"B" (PIN LENGTH)	No OF FINGER CLIPS (SEE NOTE 6)		
		MIN	MAX		(022110120)		
-1A	SC-1W1-XX-2	N/A	.038 [0.97]	.563 [14.30]	4		
-1B	SC-1W1-XX-1	N/A	.038 [0.97]	.703 [17.86]	4		
-1C	SC-1W1-XX-3	N/A	.038 [0.97]	.453 [11.51]	4		
-2	SC-1P1-XX	.025 [0.64]	.038 [0.97]	.300 [7.62]	4		
-3	SC-1S1-XX	N/A	.038 [0.97]	.203 [5.16]	4		
***-5	SC-2P1-XX	N/A	.038 [0.97]	.703 [17.86]	4		
***-5A	SC-2P1-XX	N/A	N/A	.703 [17.86]	4		
**-7	SC-1P3-XX	N/A	N/A	.600 [15.24]	4		
*-8	SC-2P3-XX	N/A	N/A	.542 [13.77]	4		
-13	SC-2P7-XX	N/A	.039 [0.99]	.310 [7.87]	4		
-18	SC-6P1-XX	.025 [0.64]	.038 [0.97]	.353 [8.97]	4		
-21A	EZ-1W1-XX-2	N/A	N/A	.553 [14.05]	6		
-21B	EZ-1W1-XX-1	N/A	N/A	.703 [17.86]	6		
-21C	EZ-1W1-XX-3	N/A	N/A	.453 [11.51]	6		
-22	EZ-1P1-XX	.025 [0.64]	.038 [0.97]	.300 [7.62]	6		
*-28	EZ-2P3-XX	N/A	N/A	.542 [13.77]	6		
-29	EZ-2P2-XX	N/A	N/A	.703 [17.86]	6		
-38	EZ-6P1-XX	.025 [0.64]	.038 [0.97]	.353 [8.97]	6		

*= -T-8, -G-28 &-T-28 AVAILABLE TO EXISTING CUSTOMERS ONLY.

**= ONLY AVAILABLE WITH -G PLATING

***= -5, -5A AVAILABLE WITH -T PLATING AND TO EXISTING CUSTOMERS ONLY

UNLESS OTHERWISE SPECIFIED. DIMENSIONS ARE IN INCHES. TOLERANCES ARE: **DECIMALS ANGLES**

.XX: ±.01 [0.3] .XXX: ±.005 [0.13] .XXXX: ±.0020 [0.051] THIS DOCUMENT CONTAINS CONFIDENTIAL AND PROPRIETARY INFORMATION AND ALL DESIGN, MANUFACTURING REPRODUCTION USE PATENT RIGHTS AND SALES RIGHTS ARE EXPRESSLY RESERVED BY SAMTEC, INC. THIS DOCUMENT SHALL NOT BE DISCLOSED. IN WHOLE OR PART, TO ANY UNAUTHORIZED PERSON OR ENTITY NOR REPRODUCED, TRANSFERRED OR INCORPORATED IN ANY OTHER PROJECT IN ANY MANNER WITHOUT THE EXPRESS WRITTEN CONSENT OF SAMTEC, INC.

PROPRIETARY NOTE

DO NOT SCALE DRAWING

INSULATOR: LCP, COLOR: BLACK SOCKET: BeCu/BRASS

BRASS

SHEET SCALE: 3:1

520 PARK EAST BLVD, NEW ALBANY, IN 47150 PHONE: 812-944-6733 FAX: 812-948-5047

DESCRIPTION

SOCKET STRIP ASSEMBLY

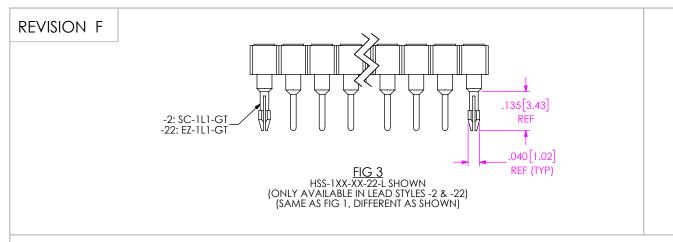
e-Mail info@SAMTEC.com

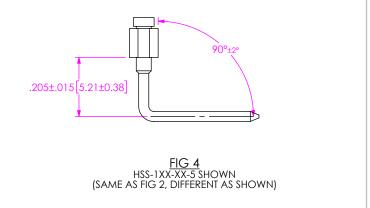
DWG. NO.

HSS-1XX-XX-XX-X

BY: J. BROWNING 08/06/2015 SHEET 1 OF 2

F:\DWG\MISC\MKTG\HSS-1XX-XX-XX-X-MKT.SLDDRW





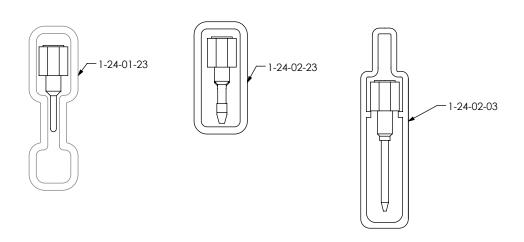


TABLE 2 - PACKAGING TUBES							
BODY STYLE	LEAD STYLE	TUBE	PLUG				
-HSS	-2, -3, -13, -18, -22, -23, -38	PT-1-24-01-23	TP-12				
1100	-2-L, -22-L	PT-1-24-02-23	TP-12				
	-1C, -21C	PT-1-24-02-03	TP-24				

PACKAGING VIEWS
(SEE NOTE 7 & TABLE 2)

