

HMC-C005

v03.1007



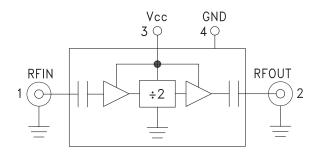


Typical Applications

Prescaler for 0.5 to 18 GHz PLL Applications:

- Point-to-Point / Multi-Point Radios
- VSAT Radios
- Fiber Optic
- Test Equipment
- Military & Space

Functional Diagram



DIVIDE-BY-2 PRESCALER MODULE, 0.5 - 18 GHz

Features

Ultra Low SSB Phase Noise: -150 dBc/Hz Very Wide Bandwidth Output Power: -4 dBm Single DC Supply: +5V Hermetically Sealed Module Field Replaceable SMA Connectors -55 to +85 °C Operating Temperature

General Description

The HMC-C005 is a low noise Divide-by-2 Static Divider utilizing InGaP GaAs HBT technology packaged in a miniature, hermetic module with replaceable SMA connectors. This device operates from 0.5 to 18 GHz input frequency from a single +5V DC supply. The low additive SSB phase noise of -150 dBc/ Hz at 100 kHz offset helps the user maintain excellent system noise performance.

Electrical Specifications, $T_{A} = +25^{\circ}$ C, 50 Ohm System, Vcc= +5V

Parameter	Conditions	Min.	Тур.	Max.	Units
Maximum Input Frequency		18	19		GHz
Minimum Input Frequency	Sine Wave Input			0.5	GHz
Input Power Range	Fin = 2 to 4 GHz	-15	-10	+10	dBm
	Fin = 4 to 14 GHz	-20	-15	+10	dBm
	Fin = 14 to 16 GHz	-20	-15	+5	dBm
	Fin = 16 to 18 GHz	-15	-10	0	dBm
Output Power	Fin = 0.5 to 18 GHz	-7	-4		dBm
Reverse Leakage	Fin = 0.5 to 18 GHz		55		dB
SSB Phase Noise (100 kHz offset)	Pin = 0 dBm, Fin = 4.8 GHz		-150		dBc/Hz
Output Transition Time	Pin = 0 dBm, Fout = 882 MHz		100		ps
Supply Current (Icc)			75		mA

Information furnished by Analog Devices is believed to be accurate and reliable. However, no responsibility is assumed by Analog Devices for its use, nor for any infringements of patents or other rights of third parties that may result from its use. Specifications subject to change without notice. No license is granted by implication or otherwise under any patent or patent rights of Analog Devices. Trademarks and registered trademarks are the property of their respective owners.



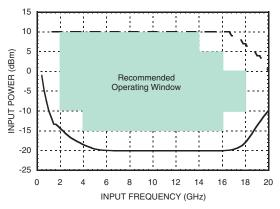
RoHS√

HMC-C005

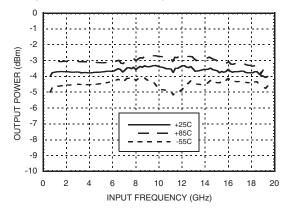
v03.1007

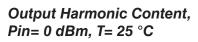
DIVIDE-BY-2 PRESCALER MODULE, 0.5 - 18 GHz

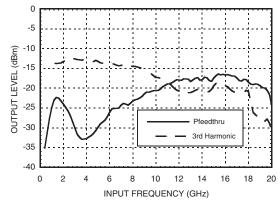
Input Sensitivity Window, T= 25 °C



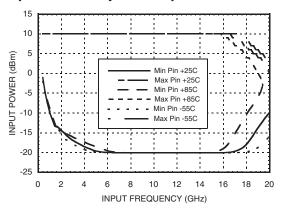
Output Power vs. Temperature



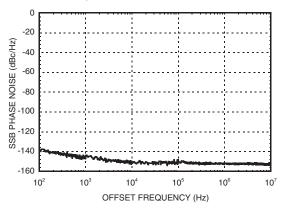




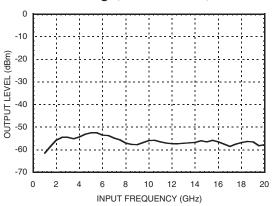
Input Sensitivity vs. Temperature



SSB Phase Noise Performance, Pin= 0 dBm, T= 25 °C



Reverse Leakage, Pin= 0 dBm, T= 25 °C



Information furnished by Analog Devices is believed to be accurate and reliable. However, no responsibility is assumed by Analog Devices for its use, nor for any infringements of patents or other rights of third parties that may result from its use. Specifications subject to change without notice. No license is granted by implication or otherwise under any patent or patent rights of Analog Devices. Trademarks and registered trademarks are the property of their respective owners.

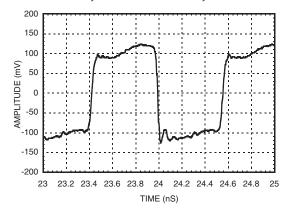


HMC-C005

v03.1007



Output Voltage Waveform, Pin= 0 dBm, Fout= 882 MHz, T= 25 °C



DIVIDE-BY-2 PRESCALER MODULE, 0.5 - 18 GHz

Absolute Maximum Ratings

Supply Voltage (Vcc)	+5.5V	
RF Input (Vcc = +5V)	+13 dBm	
Storage Temperature	-65 to +150 °C	
Operating Temperature	-55 to +85 °C	
ESD Sensitivity (HBM)	Class 1A	



ELECTROSTATIC SENSITIVE DEVICE OBSERVE HANDLING PRECAUTIONS

Typical Supply Current vs. Vcc

Vcc	Icc (mA)	
4.75	66	
5.00	75	
5.25	84	

Note: Divider will operate over full voltage range shown above

Pin Description

Pin Number	Function	Description	Interface Schematic
1	RFIN & RF Ground	RF input connector, SMA female, field replaceable. RF Input is AC coupled.	
2	RFOUT & RF Ground	RF output connector, SMA female, field replaceable. Divided output is AC coupled	Vcc o 5V
3	Vcc	Supply voltage 5V ± 0.25V.	
4	GND	Power supply ground.	GND =

Information furnished by Analog Devices is believed to be accurate and reliable. However, no responsibility is assumed by Analog Devices for its use, nor for any infringements of patents or other rights of third parties that may result from its use. Specifications subject to change without notice. No license is granted by implication or otherwise under any patent or patent rights of Analog Devices. Trademarks and registered trademarks are the property of their respective owners.



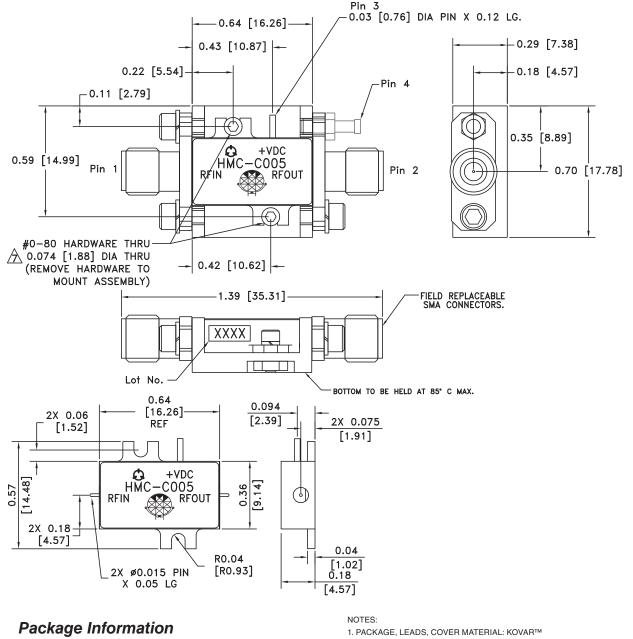
HMC-C005

v03 1007

DIVIDE-BY-2 PRESCALER MODULE, 0.5 - 18 GHz

RoHS√

Outline Drawing



Package Type	C-1	
Package Weight ^[1]	10.2 gms ^[2]	
Spacer Weight	N/A	

[1] Includes the connectors

[2] ±1 gms Tolerance

- 2. BRACKET MATERIAL: ALUMINUM
- 3. PLATING: ELECTROLYTIC GOLD 50 MICROINCHES MIN., OVER ELECTROLYTIC NICKEL 75 MICROINCHES MIN.
- 4. ALL DIMENSIONS ARE IN INCHES [MILLIMETERS].
- 5. TOLERANCES ±.005 [0.13] UNLESS OTHERWISE SPECIFIED.
- 6. FIELD REPLACEABLE SMA CONNECTORS. TENSOLITE 5602 - 5CCSF OR EQUIVALENT.
- ATO MOUNT MODULE TO SYSTEM PLATFORM REPLACE 0 -80 . HARDWARE WITH DESIRED MOUNTING SCREWS.

Information furnished by Analog Devices is believed to be accurate and reliable. However, no responsibility is assumed by Analog Devices for its use, nor for any infringements of patents or other rights of third parties that may result from its use. Specifications subject to change without notice. No license is granted by implication or otherwise under any patent or patent rights of Analog Devices. Trademarks and registered trademarks are the property of their respective owners.