

TABLE 2 PIN OAL T-1S13-05-XX-2 0.397 [10.08] T-1S13-06-XX-2 0.555 [14.10] 0.714 [18.14] T-1S13-15-XX-2

FIG 1 (EHT-105-01-XX-D SHOWN) (LATCH EHA-01 REMOVED FOR CLARITY)

NOTES:

1. © REPRESENTS A CRITICAL DIMENSION.

2. MINIMUM PUSHOUT FORCE: 1 LB.

3. MAXIMUM PIN ROTATION IN BODY: 2°

4. DUE TO THE HIGH AMOUNT OF INSERTION FORCE NEEDED THE -LC OPTION IS NOT COMPATIBLE WITH AUTO PLACEMENT. SAMTEC RECOMMENDS MANUAL PLACEMENT FOR ALL ASSEMBLIES WITH THE -LC OPTION.

F:\DWG\MISC\MKTG\EHT-1XX-01-XX-D-XX-XX-XX-XX-MKT.SLDDRW

UNLESS OTHERWISE SPECIFIED. DIMENSIONS ARE IN INCHES. TOLERANCES ARE:

DECIMALS ANGLES .XX: ±.01 [0.3] .XXX: ±.005 [0.13] .XXXX: ±.0020 [0.051]

THIS DOCUMENT CONTAINS CONFIDENTIAL AND PROPRIETARY INFORMATION AND ALL DESIGN, MANUFACTURING REPRODUCTION LISE PATENT RIGHTS AND SALES RIGHTS ARE EXPRESSLY RESERVED BY SAMTEC, INC. THIS DOCUMENT SHALL NOT BE DISCLOSED, IN WHOLE OR PART, TO ANY UNAUTHORIZED PERSON OR ENTITY NOR REPRODUCED, TRANSFERRED OR INCORPORATED IN ANY OTHER PROJECT IN ANY MANNER WITHOUT THE EXPRESS WRITTEN CONSENT OF SAMTEC INC

PROPRIETARY NOTE

DO NOT SCALE DRAWING INSULATOR: LCP, UL 94 VO, COLOR: BLACK TERMINAL: PHOS BRONZE

(EITHER DIRECTION)

SHEET SCALE: 2.5:1

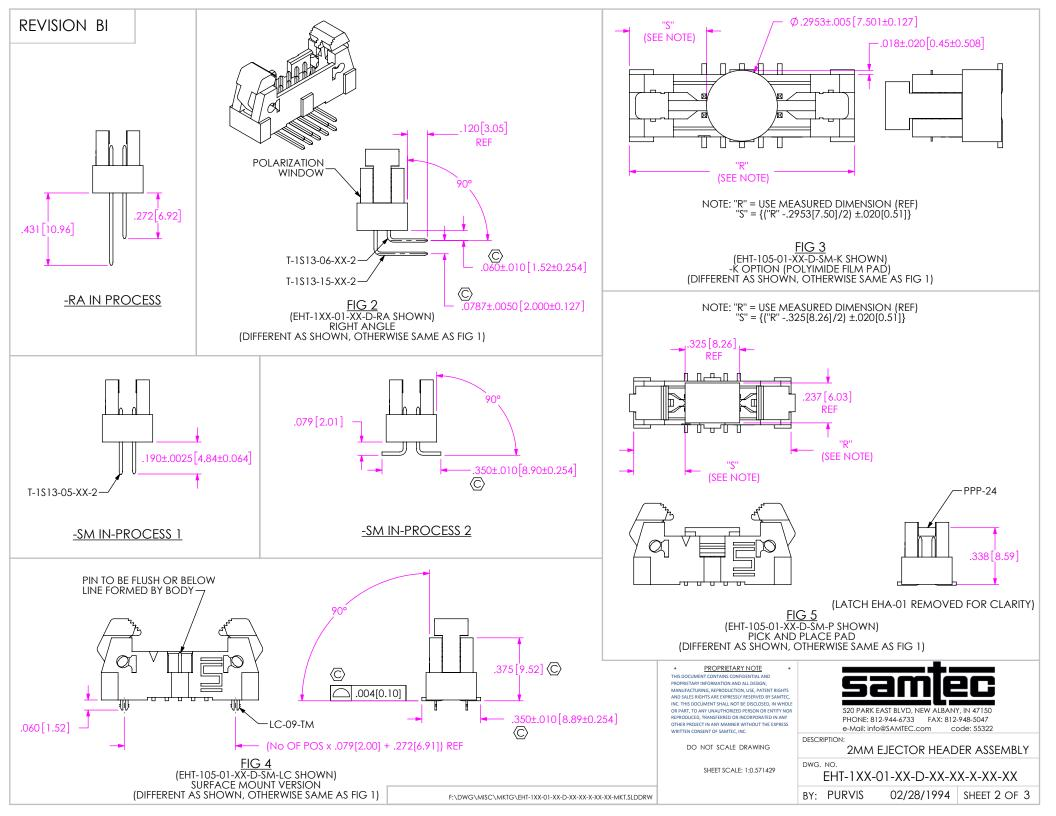
520 PARK EAST BLVD, NEW ALBANY, IN 47150 PHONE: 812-944-6733 FAX: 812-948-5047 e-Mail: info@SAMTEC.com

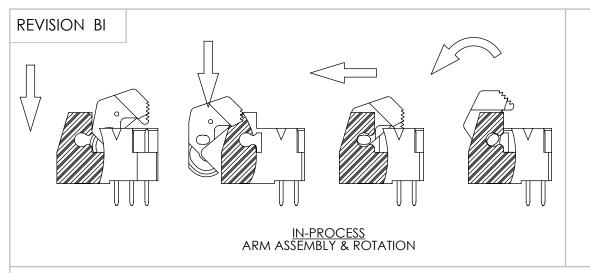
2MM EJECTOR HEADER ASSEMBLY

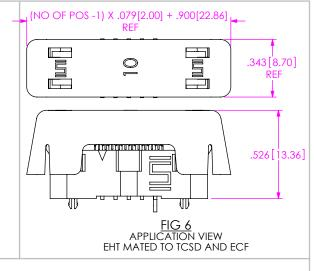
DWG. NO.

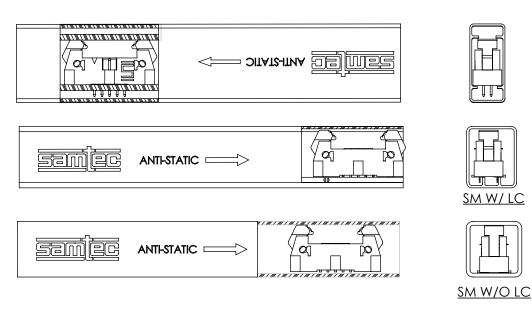
EHT-1XX-01-XX-D-XX-XX-XX-XX

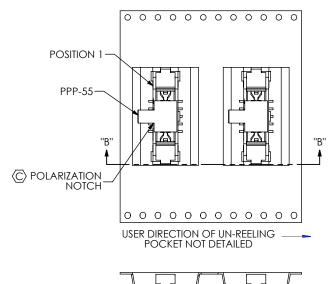
BY: PURVIS 02/28/1994 | SHEET 1 OF 3

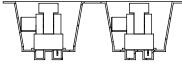












SECTION "B"-"B"

TABLE 1		
STYLE	TUBE	PLUG
STRAIGHT	PT-1-24-16-29	TP-13
RIGHT ANGLE	ASP-90341-01-S	TP-13
W/ -K, W/O -K SURFACE MOUNT W/ LC	PT-1-24-01-58	TP-13
W/ -K W/O -K SURFACE MOUNT W/O LC	PT-1-24-01-08	TP-13

ANTI-STATIC ->

FIG 7 PACKAGING VIEWS

OR PART, TO ANY UNAUTHORIZED PERSON OR ENTITY NOR REPRODUCED, TRANSFERRED OR INCORPORATED IN ANY OTHER PROJECT IN ANY MANNER WITHOUT THE EXPRESS WRITTEN CONSENT OF SAMTEC, INC.

PROPRIETARY NOTE THIS DOCUMENT CONTAINS CONFIDENTIAL AND PROPRIETARY INFORMATION AND ALL DESIGN, MANUFACTURING, REPRODUCTION, USE, PATENT RIGHTS AND SALES RIGHTS ARE EXPRESSLY RESERVED BY SAMTEC, INC. THIS DOCUMENT SHALL NOT BE DISCLOSED, IN WHOLE

-.097 [2.45] REF

LATCH OPEN VIEW

DO NOT SCALE DRAWING

SHEET SCALE: 2:1



520 PARK EAST BLVD, NEW ALBANY, IN 47150 PHONE: 812-944-6733 FAX: 812-948-5047 e-Mail: info@SAMTEC.com code: 55322

DESCRIPTION:

2MM EJECTOR HEADER ASSEMBLY

DWG. NO.

EHT-1XX-01-XX-D-XX-XX-XX-XX 02/28/1994 SHEET 3 OF 3 BY: PURVIS

F:\DWG\MISC\MKTG\EHT-1XX-01-XX-D-XX-XX-XX-XX-MKT.SLDDRW