# Data Stream RS485 Digital Current Transducer

### DIN RAIL / PANEL MOUNT



Single Element - .26" (6.5) Window 1 to 25 AAC Input Range



Two Element - .26" (6.5) Window 1 to 25 AAC Input Range



Three Element - .26" (6.5) Window 1 to 25 AAC Input Range

The **CRD4100** Series Data Stream Digital Current Transducers are designed for applications where AC current waveforms are not purely sinusoidal. The digital technology is used to measure voltage, current, power frequency and energy in single and three phase designs. The data is streamed over an RS485 IEEE bus which enables multiple transducers to communicate thru a single master connection. These advanced sensors are ideal for entire plant or zone monitoring. Also, the communication alagorithm can be pre-ordered with ASCII based control or modified MODBUS based control.

#### Sensing

True RMS Current, Each Phase

#### **Applications**

Sub-Metering Motor Loads Uninterruptible Power Systems **Remote Monitoring** Load Shedding **Energy Management** 

#### **Features**

35mm DIN Rail or Panel Mount Red LED - Flashes when Power is Connected Red & Green LED Flash during Communication 24 VDC powered Use with external current transformers Highest precision available Connection diagram printed on case

### **Regulatory Agencies**



CR Magnetics has a wide selection of Current and Potential Transformers to extend the range of any part. See Sections F & G for details.

PART NUMBERS				
CRD4110	-	Single Element, AC Current RS485 Digital Transducer		
CRD4150	-	Two Element, AC Current RS485 Digital Transducer		
CRD4170	-	Three Element, AC Current RS485 Digital Transducer		
·		L 1 5 15 25	<ul> <li>0-1 AAC</li> <li>0-5 AAC</li> <li>0-15 AAC</li> <li>0-25 AAC</li> </ul>	Note: Add an M at the end for MODBUS CRD4110-5-M

Above 30 AAC must use 5 amp CT



3500 Scarlet Oak Blvd. St. Louis MO USA 63122 V: 636-343-8518 F: 636-343-5119 Web: http://www.crmagnetics.com

15

## **RS485 Digital Current Transducer**

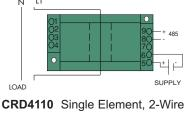
Basic Accuracy:0.5%	/ 0
Calibration:True	RMS Sensing
Thermal Drift:500	PPM/°C
Operating Temperature <sub>1</sub> :0°C	to +60°C
Installation Category:CAT	II
Vibration Tested To:IEC	60068-2-6,1995
Pollution Degree:2	
Insulation Voltage:2500	VDC
Altitude:	meter max
Frequency Range:20 Hz	z - 5 KHz
MTBF:Great	er than 100K hours
Cleaning:Wate	r-dampened cloth
Supply Voltage <sub>2</sub> :24 V	/DC ±10%
1) RH 5% to 95%, non-condensing 2) 0.4%	max. ripple Vpp
3) Factory default settings: address 01, b	aud rate 9600, no parity,

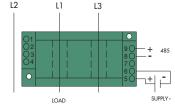
|--|

Torque Specifications:
Response Time:
Relative Humidity:5% to 95%, Non-Condensing
Output Resolution:16 bi
Transducer fanout on common bus:64 max
Baud Rate <sub>3</sub> :1200, 2400, 4800, 9600, 19.2K .bps
A/D Conversion Type:4th order Delta Sigma
Device Address <sub>3</sub> :00 to FF
Data Format: ASCI
Supply Current:Typical 30mA Max 30mA
Weight:0.5 lbs.

#### no flow control, 1 stop bit

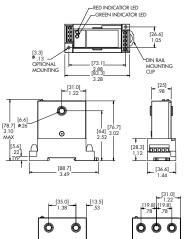


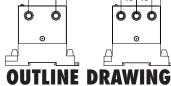




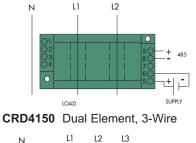
CRD4150 Dual Element, 3-Wire


## **Connection Diagram**



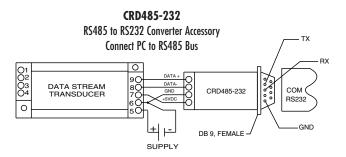








CRD4170 3 Element, 4-Wire



## **ASCII Simplified Programming Commands**

A simplified data structure is used with only 6 commands required for full control of the transducer. Commands are : Read Transducer Name, Read Configuration, Set Configuration, Read Measurements, Read Energy Totalizer and Clear Energy Totalizer. For illustration, the following commands are used to read data from a CRD5170 3 Phase, 4 Wire Transducer with a device address of 00. Command Transducer to Read Data: #00A<cr>

Transducers Response: >+[% FS Voltage<sub>L1-N</sub>]+[% FS Current<sub>L1</sub>]+[% FS Voltage<sub>L2-N</sub>]+[% FS Current<sub>L2</sub>]+[% FS Voltage<sub>L3-N</sub>]+[% FS Current<sub>L3</sub>,][+/- % FS Power][+/-% FS VARS][+/-Power Factor][Frequency]<cr> Command Transducer to Read Energy Totalizer: #00W<cr> Transducer Responds: 01[+/-KWHr]{{[+/-KVHr][check sum]<cr>

Note: This is for illustration purposes only, See Applications Guides (Section I for complete instructions.

3500 Scarlet Oak Blvd. St. Louis MO USA 63122 V: 636-343-8518 F: 636-343-5119 16

B

Data Stream

Web: http://www.crmagnetics.com

E-mail: sales@crmagnetics.com