

3.2mmx3.6mm FULL-COLOR SURFACE MOUNT LED LAMP



ATTENTION

OBSERVE PRECAUTIONS FOR HANDLING **ELECTROSTATIC** DISCHARGE SENSITIVE **DEVICES**

Part Number: APF3236SEEZGKQBKC

Hyper Red Green Blue

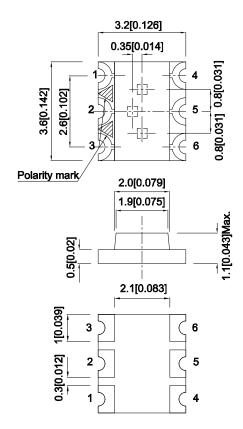
Features

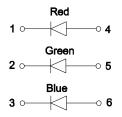
- 3.2mmx3.6mm SMD LED, 1.1mm thickness.
- Low power consumption.
- One red, one green and one blue chips in one package.
- Package: 1000pcs / reel.
- Moisture sensitivity level : level 3.
- RoHS compliant.

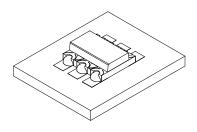
Descriptions

- The Hyper Red source color devices are made with AlGaInP on GaAs substrate Light Emitting Diode.
- The Green source color devices are made with InGaN on Sapphire Light Emitting Diode.
- The Blue source color devices are made with InGaN on Sapphire Light Emitting Diode.
- Electrostatic discharge and power surge could damage the LEDs.
- It is recommended to use a wrist band or antielectrostatic glove when handling the LEDs.
- All devices, equipments and machineries must be electrically grounded.

Package Dimensions







- 1. All dimensions are in millimeters (inches).
- 2. Tolerance is $\pm 0.2 (0.008")$ unless otherwise noted.
- 3. The specifications, characteristics and technical data described in the datasheet are subject to change without prior notice. 4. The device has a single mounting surface. The device must be mounted according to the specifications.





SPEC NO: DSAO2064 **REV NO: V.3B DATE: MAY/16/2017** PAGE: 1 OF 6 **APPROVED: Wynec CHECKED: Allen Liu** DRAWN: L.T.Zhang ERP: 1203013273

Selection Guide

Part No.	Emitting Color (Material)	Lens Type	lv (mcd) [2] @ 20mA		Viewing Angle [1]
			Min.	Тур.	201/2
APF3236SEEZGKQBKC	Hyper Red (AlGaInP)		80	140	150°
	Green (InGaN)	Water Clear	200	330	
	Blue (InGaN)		40	70	

Notes:

- 1. θ 1/2 is the angle from optical centerline where the luminous intensity is 1/2 of the optical peak value.
- 2. Luminous intensity / luminous Flux: +/-15%.
- 3. Luminous intensity value is traceable to CIE127-2007 standards.

Electrical / Optical Characteristics at TA=25°C

Symbol	Parameter	Emitting Color	Тур.	Max.	Units	Test Conditions
λpeak	Peak Wavelength	Hyper Red Green Blue	630 515 460		nm	IF=20mA
λD [1]	Dominant Wavelength	Hyper Red Green Blue	621 525 465		nm	IF=20mA
Δλ1/2	Spectral Line Half-width	Hyper Red Green Blue	20 35 25		nm	IF=20mA
С	Capacitance	Hyper Red Green Blue	25 45 100		pF	VF=0V;f=1MHz
VF [2]	Forward Voltage	Hyper Red Green Blue	2 3.3 3.3	2.5 4.1 4	V	IF=20mA
lr	Reverse Current	Hyper Red Green Blue		10 50 50	uA	V _R =5V

Notes:

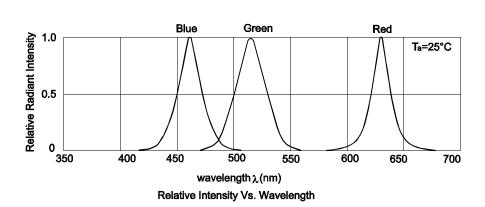
- 1. Wavelength: +/-1nm.
- 2. Forward Voltage: +/-0.1V.
- 3. Wavelength value is traceable to CIE127-2007 standards.
- 4. Excess driving current and / or operating temperature higher than recommended conditions may result in severe light degradation or premature failure.

Absolute Maximum Ratings at TA=25°C

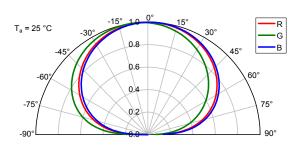
Parameter	Hyper Red	Green	Blue	Units			
Power dissipation	75	102.5	120	mW			
DC Forward Current	30	25	30	mA			
Peak Forward Current [1]	195	150	150	mA			
Electrostatic Discharge Threshold (HBM)	3000	450	250	V			
Reverse Voltage			V				
Operating Temperature	-40°C To +85°C						
Storage Temperature	-40°C To +85°C						

- Notes: 1. 1/10 Duty Cycle, 0.1ms Pulse Width.
- 2. Relative humidity levels maintained between 40% and 60% in production area are recommended to avoid the build-up of static electricity - Ref JEDEC/JESD625-A and JEDEC/J-STD-033.

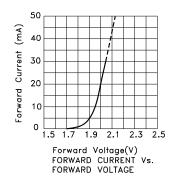
SPEC NO: DSAO2064 **REV NO: V.3B** DATE: MAY/16/2017 PAGE: 2 OF 6 APPROVED: Wynec **CHECKED: Allen Liu** DRAWN: L.T.Zhang ERP: 1203013273

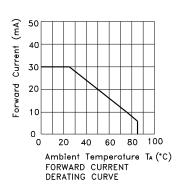


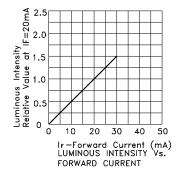
RGB Spatial Distribution

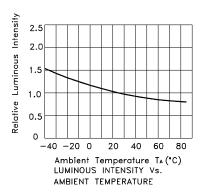


APF3236SEEZGKQBKC Hyper Red







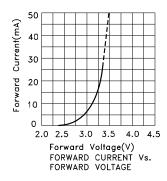


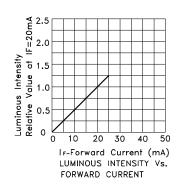
PAGE: 3 OF 6

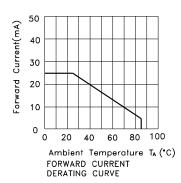
ERP: 1203013273

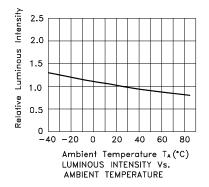
SPEC NO: DSAO2064 REV NO: V.3B DATE: MAY/16/2017
APPROVED: Wynec CHECKED: Allen Liu DRAWN: L.T.Zhang

Green

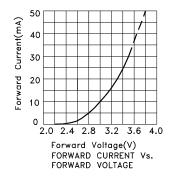


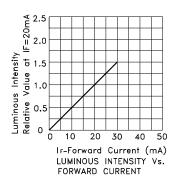


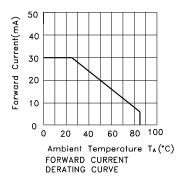


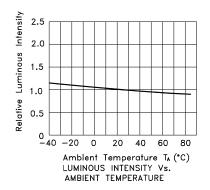


Blue





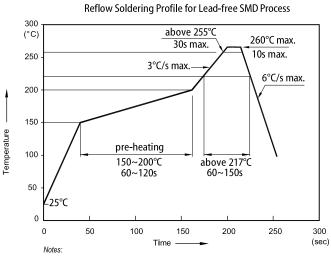




SPEC NO: DSAO2064 REV NO: V.3B C
APPROVED: Wynec CHECKED: Allen Liu D

DATE: MAY/16/2017 PAGE: 4 OF 6
DRAWN: L.T.Zhang ERP: 1203013273

APF3236SEEZGKQBKC



- votes.

 1. Don't cause stress to the LEDs while it is exposed to high temperature.

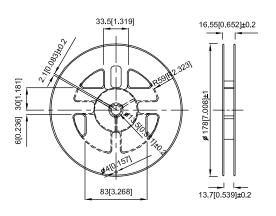
 2. The maximum number of reflow soldering passes is 2 times.

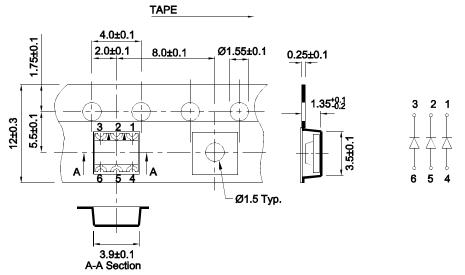
 3. Reflow soldering is recommended. Other soldering methods are not recommended as they might cause damage to the product.

Recommended Soldering Pattern (Units: mm; Tolerance: ± 0.1)

Tape Dimensions (Units: mm)

Reel Dimension





SPEC NO: DSAO2064 APPROVED: Wynec

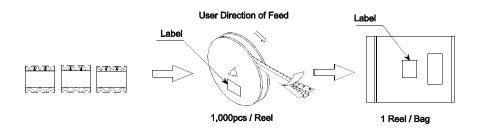
REV NO: V.3B CHECKED: Allen Liu

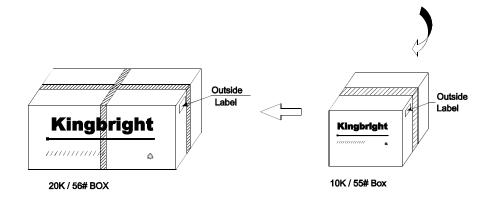
DATE: MAY/16/2017 DRAWN: L.T.Zhang

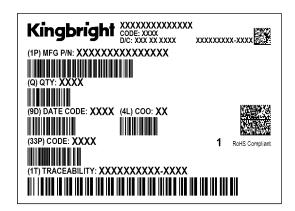
PAGE: 5 OF 6 ERP: 1203013273

PACKING & LABEL SPECIFICATIONS

APF3236SEEZGKQBKC







Terms and conditions for the usage of this document

- 1. The information included in this document reflects representative usage scenarios and is intended for technical reference only.
- 2. The part number, type, and specifications mentioned in this document are subject to future change and improvement without notice. Before production usage customer should refer to the latest datasheet for the updated specifications.
- 3. When using the products referenced in this document, please make sure the product is being operated within the environmental and electrical limits specified in the datasheet. If customer usage exceeds the specified limits, Kingbright will not be responsible for any subsequent issues.
- 4. The information in this document applies to typical usage in consumer electronics applications. If customer's application has special reliability requirements or have life-threatening liabilities, such as automotive or medical usage, please consult with Kingbright representative for further assistance.
- 5. The contents and information of this document may not be reproduced or re-transmitted without permission by Kingbright.
- 6. All design applications should refer to Kingbright application notes available at http://www.KingbrightUSA.com/ApplicationNotes

SPEC NO: DSAO2064 REV NO: V.3B DATE: MAY/16/2017 PAGE: 6 OF 6
APPROVED: Wynec CHECKED: Allen Liu DRAWN: L.T.Zhang ERP: 1203013273