

AA3528VRVCS/A

3.5 x 2.8 mm Surface Mount LED Lamp



DESCRIPTIONS

- The source color devices are made with InGaN Light Emitting Diode
- · Electrostatic discharge and power surge could damage the LEDs
- · It is recommended to use a wrist band or anti-electrostatic glove when handling the LEDs
- · All devices, equipments and machineries must be electrically grounded

FEATURES

- Single color
- Suitable for all SMD assembly and solder process
- · Available on tape and reel
- Ideal for backlighting
- Package: 2000 pcs / reel
- Moisture sensitivity level: 3
- RoHS compliant

APPLICATIONS

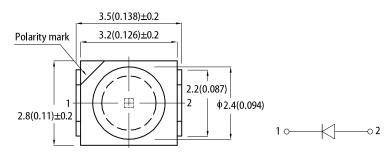
- Backlight
- · Status indicator
- · Home and smart appliances
- · Wearable and portable devices
- · Healthcare applications

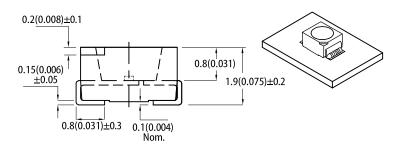
ATTENTION

Observe precautions for handling electrostatic discharge sensitive devices



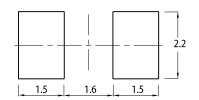
PACKAGE DIMENSIONS





RECOMMENDED SOLDERING PATTERN

(units : mm; tolerance : ± 0.1)



Notes:

1. All dimensions are in millimeters (inches)

Tolerance is ±0.25(0.01") unless otherwise noted.
 The specifications, characteristics and technical data described in the datasheet are subject to

change without prior notice. The device has a single mounting surface. The device must be mounted according to the specifications. 4.

SELECTION GUIDE

Part Number	Emitting Color	lv (mcd) (Viewing Angle ^[1]	
	(Material)	Min.	Тур.	201/2
AA3528VRVCS/A	Pink (InGaN)	200	300	120°

Notes

1. 01/2 is the angle from optical centerline where the luminous intensity is 1/2 of the optical peak value
 Luminous intensity / luminous flux: +/-15%.

Luminous intensity value is traceable to CIE127-2007 standards.

ELECTRICAL / OPTICAL CHARACTERISTICS at T_A=25°C

Parameter	Symbol	Emitting Color	Value		Unit	
Falameter	Symbol	Emitting Color	Тур.	Max.	onit	
Chromaticity Coordinates x $I_F = 20mA$	x ^[1]	Pink	0.35	-	-	
Chromaticity Coordinates y I _F = 20mA	y ^[1]	Pink	0.15	-	-	
Capacitance	С	Pink	100	-	pF	
Forward Voltage I _F = 20mA	V _F ^[2]	Pink	3.3	4.0	V	
Reverse Current (V _R = 5V)	I _R	Pink	-	50	uA	
Temperature Coefficient of x I_{F} = 20mA, -10°C \leq T \leq 85°C	TC _x	Pink	-0.15	-	10 ⁻³ /°C	
Temperature Coefficient of y I_{F} = 20mA, -10°C \leq T \leq 85°C	ТС _у	Pink	-0.18	-	10 ⁻³ /°C	
Temperature Coefficient of V_F I _F = 20mA, -10°C \leq T \leq 85°C	TCv	Pink	-3.0	-	mV/°C	

Notes:

Measurement tolerance of the chromaticity coordinates is ± 0.01.
 Forward voltage: ±0.1V.
 Excess driving current and / or operating temperature higher than recommended conditions may result in severe light degradation or premature failure.

ABSOLUTE MAXIMUM RATINGS at T_A=25°C

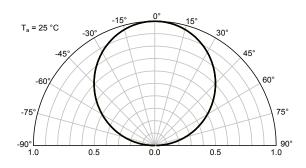
Parameter	Symbol	Value	Unit
Power Dissipation	P _D	120	mW
Reverse Voltage	V _R	5	V
Junction Temperature	Tj	100	°C
Operating Temperature	T _{op}	-40 to +85	°C
Storage Temperature	T _{stg}	-40 to +85	°C
DC Forward Current	I _F	30	mA
Peak Forward Current	I _{FM} ^[1]	100	mA
Electrostatic Discharge Threshold (HBM)	-	250	V
Thermal Resistance (Junction / Ambient)	R _{th JA} ^[2]	250	°C/W
Thermal Resistance (Junction / Solder point)	R _{th JS} ^[2]	140	°C/W

Notes: 1. 1/10 Duty Cycle, 0.1ms Pulse Width. 2. R_{th. JA}, R_{th. JS} Results from mounting on PC board FR4 (pad size ≥ 16 mm² per pad). 3. Relative humidity levels maintained between 40% and 60% in production area are recommended to avoid the build-up of static electricity – Ref JEDEC/JESD625-A and JEDEC/J-STD-033.

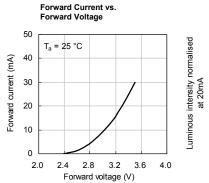
Kingbright

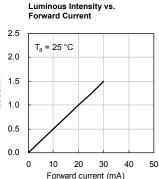
TECHNICAL DATA

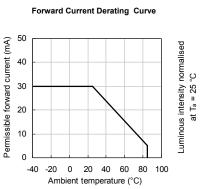
SPATIAL DISTRIBUTION



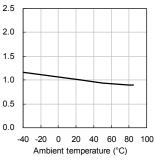
PINK



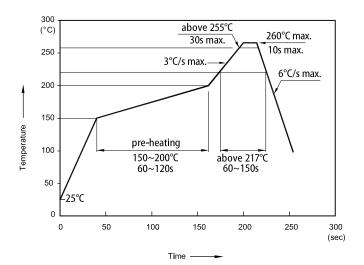




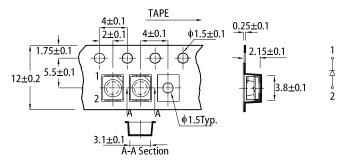
Luminous Intensity vs. Ambient Temperature



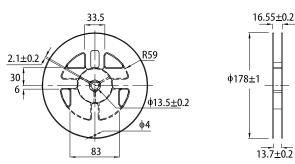
REFLOW SOLDERING PROFILE for LEAD-FREE SMD PROCESS



TAPE SPECIFICATIONS (units : mm)



REEL DIMENSION (units : mm)



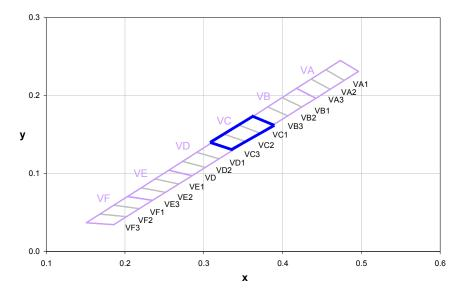
Notes:

- Don't cause stress to the LEDs while it is exposed to high temperature.
 The maximum number of reflow soldering passes is 2 times.
 Reflow soldering is recommended. Other soldering methods are not recommended as they might cause damage to the product.

O RoHS © 2017 Kingbright. All Rights Reserved. Spec No: DSAK5296 / 1201006174 Rev No: V.6B Date: 12/22/2017

Kingbright

CIE CHROMATICITY DIAGRAM



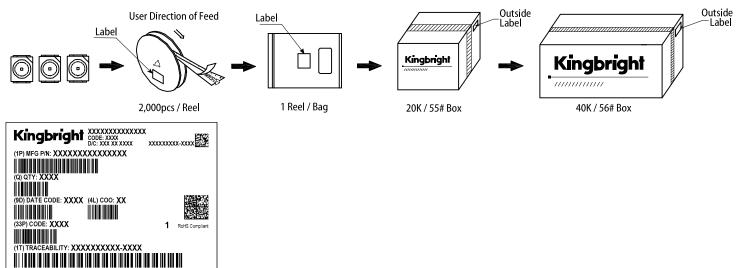
Notes: Shipment may contain more than one chromaticity regions. Orders for single chromaticity region are generally not accepted. Measurement tolerance of the chromaticity coordinates is ±0.01.

	Х	У		x	У		Х	У
VA1	0.4735	0.2451	VC1	0.3629	0.1737	VE1	0.2556	0.1044
	0.4548	0.2330		0.3448	0.1620		0.2380	0.0931
	0.4783	0.2194		0.3713	0.1518		0.2682	0.0867
	0.4964	0.2309		0.3888	0.1629		0.2850	0.0973
	0.4548	0.2330	VC2	0.3448	0.1620		0.2380	0.0931
	0.4363	0.2211		0.3267	0.1504	VE2	0.2205	0.0818
VA2	0.4602	0.2080		0.3538	0.1408		0.2514	0.0761
	0.4783	0.2194		0.3713	0.1518		0.2682	0.0867
VA3	0.4363	0.2211	VC3	0.3267	0.1504	VE3	0.2205	0.0818
	0.4178	0.2091		0.3088	0.1388		0.2030	0.0705
	0.4422	0.1966		0.3364	0.1298		0.2347	0.0656
	0.4602	0.2080		0.3538	0.1408		0.2514	0.0761
	0.4178	0.2091	VD1	0.3088	0.1388	VF1	0.2030	0.0705
VB1	0.3994	0.1973		0.2910	0.1273		0.1857	0.0593
	0.4243	0.1853		0.3192	0.1189		0.2182	0.0551
	0.4422	0.1966		0.3364	0.1298		0.2347	0.0656
	0.3994	0.1973	VD2	0.2910	0.1273	VF2	0.1857	0.0593
VDO	0.3811	0.1855		0.2732	0.1158		0.1683	0.0481
VB2	0.4065	0.1741		0.3021	0.1081		0.2018	0.0448
	0.4243	0.1853		0.3192	0.1189		0.2182	0.0551
	0.3811	0.1855	VD3	0.2732	0.1158	VF3	0.1683	0.0481
\/D2	0.3629	0.1737		0.2556	0.1044		0.1510	0.0369
VB3	0.3888	0.1629		0.2850	0.0973		0.1856	0.0345
	0.4065	0.1741		0.3021	0.1081		0.2018	0.0448

Kingbright

AA3528VRVCS/A

PACKING & LABEL SPECIFICATIONS



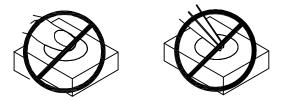
HANDLING PRECAUTIONS

Compare to epoxy encapsulant that is hard and brittle, silicone is softer and flexible. Although its characteristic significantly reduces thermal stress, it is more susceptible to damage by external mechanical force. As a result, special handling precautions need to be observed during assembly using silicone encapsulated LED products. Failure to comply might lead to damage and premature failure of the LED.

1. Handle the component along the side surfaces by using forceps or appropriate tools.



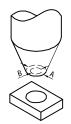
2. Do not directly touch or handle the silicone lens surface. It may damage the internal circuitry.



- 4-1. The inner diameter of the SMD pickup nozzle should not exceed the size of the LED to prevent air leaks.
- 4-2. A pliable material is suggested for the nozzle tip to avoid scratching or damaging the LED surface during pickup.
- 4-3. The dimensions of the component must be accurately programmed in the pick-and-place machine to insure
- precise pickup and avoid damage during production.
 5. As silicone encapsulation is permeable to gases, some corrosive substances such as H₂S might corrode silver plating of lead frame. Special care should be taken if an LED with silicone encapsulation is to be used near such

 Do not stack together assembled PCBs containing exposed LEDs. Impact may scratch the silicone lens or damage the internal circuitry.





PRECAUTIONARY NOTES

substances.

- 1. The information included in this document reflects representative usage scenarios and is intended for technical reference only.
- 2. The part number, type, and specifications mentioned in this document are subject to future change and improvement without notice. Before production usage customer should refer to the latest datasheet for the updated specifications.
- When using the products referenced in this document, please make sure the product is being operated within the environmental and electrical limits specified in the datasheet. If customer usage exceeds the specified limits, Kingbright will not be responsible for any subsequent issues.
 The information in this document applies to typical usage in consumer electronics applications. If customer's application has special reliability requirements or have life-threatening
- 4. The information in this document applies to typical usage in consume electronics applications. If customer's application has special reliability requirements or have life-threatening liabilities, such as automotive or medical usage, please consult with Kingbright representative for further assistance.
 5. The contents and information of this document may not be reproduced or re-transmitted without permission by Kingbright
- The contents and information of this document may not be reproduced or re-transmitted without permission by Kingbright.
 All design applications should refer to Kingbright application notes available at http://www.KingbrightUSA.com/ApplicationNotes