

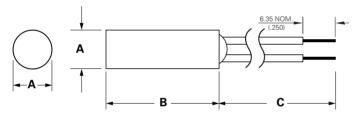
# 59021 Aluminium Miniature Firecracker Reed Sensor + 57020 Actuator

RoHS



#### **Dimensions**

Dimensions in mm (inch)



	A Max.	B Max.	C Nom.	
57020 Actuator	5.10 (.201)	15.24 (.600)		
59021 Sensor	<b>Sensor</b> 5.10 (.201) 15.24 (.600		300±10.00 (11.81±.393)	

## Description

The 59021 Firecracker Reed Sensor is a miniature cylindrical reed sensor with a robust aluminium body 15.24mm x 5.10mm (0.600" x 0.201") with a normally open contact. It is capable of switching up to 170Vdc at 10W. It has a variety of cable lengths and connector options. It functions best with the 57020-000 actuator.

#### Note: The 57020 Actuator is sold separately.

#### **Features**

 Two-part magnetically operated proximity sensor

operated contacts continue to operate long after optical and other

technologies fail due to

contamination

**Applications** 

· Security Systems

• Position and Limit Sensing

• Aluminium body

**Benefits** 

- Normally open contact
- Customer defined sensitivity option
   Chains of apple length and
- Choice of cable length and connector
- Hermetically sealed, magnetically
   Quick
  - Quick and easy to install No standby power requirement
  - Operates through non-ferrous materials such as wood, plastic or
  - Level Sensing

aluminium

• Linear Actuators

© 2017 Littelfuse Revised: 12/11/17 Specifications are subject to change without notice.

# 59021 Aluminium Miniature Firecracker Reed Sensor + 57020 Actuator

## **Electrical Ratings**

Contact Type			Normally Open
Switch Type			1
Contact Rating <sup>1</sup>		VA/Watt - max.	10
Voltage <sup>4</sup>	Switching <sup>2</sup> Breakdown <sup>3</sup>	Vdc - max. Vdc - min.	170 175
Current <sup>4</sup>	Switching <sup>2</sup> Carry	Adc - max. Adc - max.	0.25 0.5
Resistance <sup>5</sup> Contact, Initial Insulation		Ω - max. Ω - min.	0.2 10 <sup>10</sup>
Capacitance	Contact	pF - typ.	0.2
Temperature	Operating	°C	-40 to +105

#### **Product Characteristics**

Operate Time <sup>6</sup>		ms - max.	1.0
Release Time 6		ms - max.	1.0
Shock 7	11ms ½ sine	G - max.	100
Vibration 7	50-2000 Hz	G - max.	30

Notes:

1. Contact rating - Product of the switching voltage and current should never exceed the wattage rating. Contact Littelfuse for additional load/life information.

2. When switching inductive and/or capacitive loads, the effects of transient voltages and/or currents should be considered. Refer to Application Notes AN108A and AN107 for details. 3. Breakdown Voltage - per MIL-STD-202, Method 301.

4. Electrical Load Life Expectancy - Contact Littelfuse with voltage, current values along with type of load.

5. This resistance value is for 11.81mm wire length. Resistance changes when wire lengthens.

6. Operate (including bounce)/Release Time - per EIA/NARM RS-421-A, diode suppressed coil (Coil II).

7. Shock and Vibration - per EIA/NARM RS-421-A and MIL-STD-202.

8. For custom modifications to the wire length or size, or adding a special connector, please contact Littelfuse.

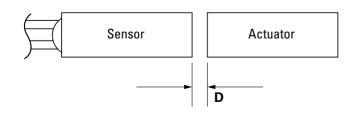
#### Sensitivity Options (Using 57020 Actuator)

Select Option		S		
	Switch Type	Pull-In AT Range	Activate Distance – D mm (inch) Average	
1	Normally Open	6-10	6.0 (.236)	

Note:

1. Pull-In AT Range: These AT values are the bare reed switch AT before modification.

2. The activation distance is average value on the final sensor assembly.





## 59021 Aluminium Miniature Firecracker Reed Sensor + 57020 Actuator

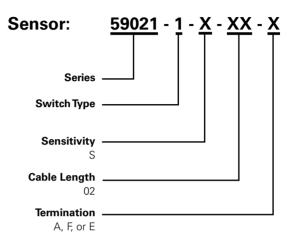
## Cable Length Specification

Cable Type: 26 AWG 7/34 PVC 105°C UL1430/UL1569		
Select Option	Cable Length mm (inch)	
02	300 (11.81)	

## **Termination Specification**

# Termination Options Select Option Description (Two-wire versions illustrated) A Tinned leads (6.4±0.76)mm F Untinned leads (6.4±0.76)mm E JST type XHP 2.5mm pitch

#### **Part Numbering System**



Actuator: <u>57020</u> - <u>000</u>

Series	
Standard Actuator	
000	

Note:

The 57020 Actuator is sold separately.

#### Packaging

Packaging Option	Packaging Specification	Quantity	Quantity & Packaging Code	Taping Width
Bulk	Bulk	500	N/A	N/A

Disclaimer Notice - Information furnished is believed to be accurate and reliable. However, users should independently evaluate the suitability of and test each product selected for their own applications. Littelfuse products are not designed for, and may not be used in, all applications. Read complete Disclaimer Notice at <u>www.littelfuse.com/disclaimer-electronics</u>.