

31

1
,

PRODUCT NO.	CONTACT AREA PLATING	SHIELD FIGURE	PACKING
10029449-001TLF	30u'' GXT MINIMUM	WITHOUT FLANGE	TRAY
10029449-001RLF	30u'' GXT MINIMUM	WITHOUT FLANGE	TAPE AND REEL
10029449-101TLF	GOLD FLASH 3u" MIN	WITHOUT FLANGE	TRAY
10029449-101RLF	GOLD FLASH 3u" MIN	WITHOUT FLANGE	TAPE AND REEL
10029449-002TLF	30u'' GXT MINIMUM	WITH FLANGE	TRAY
10029449-002RLF	30u'' GXT MINIMUM	WITH FLANGE	TAPE AND REEL
10029449-002FLF	GOLD FLASH 3u" MIN	WITH FLANGE	TAPE AND REEL

0.38±0.10 D ⊕ 0.08 C D

RECOMMENDED PCB PATTERN LAYOUT (t=1.6mm)

## NOTES:

1.MATERIAL

1-1 HOUSING: GLASS FIBER HIGH-TEMP, RESIN(UL94V-0)

1-2 CONTACT: BRASS 1-3 SHELL : STEEL

2 FINISH

2-1 CONTCT: Ni UNDER PLATED ALL OVER 50u" MIN

CONTACT AREA SEE TABLE

2-2 SHELL : Ni 100u" MIN.

3 PACKAGING:

PACKAGING SPECIFICATION GS-14-939.

4. PRODUCT SPEC:

PRODUCT SPECIFICATION GS-12-309.

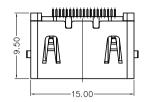
- 5. RoHS STANDARD SPECIFICATION ACCORDING TO FCI GS-22-008.
- 6. PARTS MEET REFLOW APPLICATION PEAK TEM. 260°C, 10 SECONDS MAX.

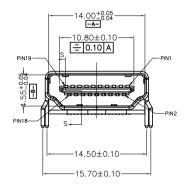
mat'l. code						surface / tolerance							jecti	ion	product family																		
						IS01	302	$\vee$	IS01	101 IS	0406			1	HDMI																		
ltr	ecn	o	dr	dat	е	toler	ance	s unl	ess	other	herwise specified					9																	
						ang			.X±.0.3			MM			HDMI TYPE A RECEPTACLE																		
						ung	e e	.xx±.		.xx±		.xx±		.XX±		.XX±.0.15			<b>→</b>			I IIDMI TIFE A RECEPT					. 17	IAOLL					
						0°±2	<u>?</u> ·		.xxx	£.0.05	5	sca	le 4	.0																			
						dr	LE	IF SH	EN	10/1	5/04					, no			S	heet	t 3 c	of 5	size										
						eng	Ŀ	IF SH	SHEN 10/15/04			/04 <b>Amphe</b>					10	\ \ \	$\cap$ 1	40		<sub>     </sub>											
						chr	PAU	UL WANG		UL WANG		UL WANG		10/1	5/04		F	<b>FCi</b>		10029449						A4							
						app	aor b	EPH I	HSIA	10/1	10/15/04		10/15/04		10/15/04		10/15/04		10/15/04		10/15/04				typ:	е	Pro	duct	: Cu	stom	ner [	Draw	ing
sheet		revi	sion	T																													
inde	ex	she	et	3																													

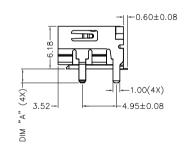
form: A4mmXLc-2016-02-24

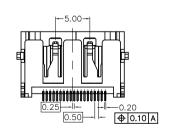
STATUS:Released Printed: Aug 31, 2018

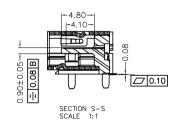
PR□DUCT N□.	CONTACT AREA PLATING	SHIELD FIGURE	DIM "A"	PACKING
10029449-111RLF	GOLD FLASH 3u" MIN	WITHOUT FLANGE	2.02±0.20	TAPE AND REEL
10029449-113RLF	GOLD FLASH 3u" MIN	WITHOUT FLANGE	0.90±0.20	TAPE AND REEL











NOTE:

1.MATERIAL:

HOUSING: HIGH TEMP. THERMOPLASTIC, UL 94V-0

COLOR: BLACK.

CONTACT: PHOSPHOR BRONZE

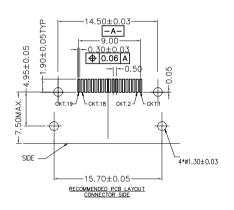
SHIELD: BRASS

2.FINISH:

SEE NOTES.

3. TERMINAL RETENTION FORCE TO BE 0.3kgf MIN.

4. TERMINAL CUT-OFF BURR TO BE 0.05MAX.



ma	t'l. c	code				surf	ace	/	tole	ranc	ce	pro	jecti	on	product family																			
						IS01	302	$\vee$	IS01	101 IS	0406			HDMI																				
ltr	ecn	no	dr	dat	е	toler	ance	s un	ess	other	wise	speci	fied	7	title																			
						ang	مرات		.X±.0.3				ММ		HDMI TYPE A RE					RECE	CEPTACLE													
						ung			.XX±	.0.15								–																
						0°±2	<u>₂</u> .  ≔		EXXX.	E.0.05	5	sca	le 2	.0	1																			
						dr	LE	IF SH	EN	10/1	5/04				dwg no sheet 4				: 4 c	of 5	size													
						eng	LE	IF SH	F SHEN 10/15/04 JL WANG 10/15/04		IF SHEN		F SHEN		F SHEN		F SHEN		SHEN 10/15		10/15/04		Amphe		mphenol FCi		10029449						$  \wedge  $	
						chr	PAI	JL W			5/04	<b>FCi</b>			10029449							A4	Γ4											
						app	aoub	EPH I	HSIA	10/1	5/04				type		Product (		: Cu	Customer		Draw	ing											
she	et	revi	sion	Т																														
inde	ex [	she	et	4																														

3 |

В

form: A4mmXLc-2016-02-24

2 PDS: Rev :T

STATUS:Released Printed: Aug 31, 2018

В

4

